
ACHARYA HARIHAR POST GRADUATE INSTITUTE OF CANCER

(A State Autonomous Body since 1984)



ANNUAL REPORT 2023 - 24





[9CD9 - 9CD9]

ଧନରେ, ମାନରେ ଓ କ୍ଷମତାରେ ସେ ବଡ ହେବାର ସ୍ୱପ୍ନ କେବେ ଦେଖି ନଥିଲେ । ଚାହିଁଥିଲେ କେବଳ ଦୀନ ଦୁଃଖୀମାନଙ୍କର ସେବା । ଜନସେବାକୁ ସେ ଜୀବନର ବ୍ରତ ବୋଲି ଧରି ନେଇଥିଲେ । ବୁଝୁଥିଲେ ବୁଭୁକ୍ଷିତର ଅନ୍ତର ବେଦନା । ସତନ୍ତ୍ର ଉତ୍କଳ ପ୍ରଦେଶ ଗଠନ, ଆଦର୍ଶ ଶିକ୍ଷାଦାନ, ଜନସେବା ଓ ସାଧୀନତା ଆନ୍ଦୋଳନ ପ୍ରଭୃତିରେ ଆତ୍ନୋହର୍ଗ କରି, ସତ୍ୟବାଦୀ ଯୁଗର ପଞ୍ଚସଖାମାନଙ୍କ ମଧ୍ୟରୁ ଜଣେ ସ୍ମରଣୀୟ ବ୍ୟକ୍ତିତ୍ୱ ଭାବେ ଆମ ଆଗରେ ଉଦାହରଣ ହୋଇ ରହିଛନ୍ତି ସେହି ଦୀନ ଦୁଃଖୀ ସେବକ ଆଚାର୍ଯ୍ୟ ହରିହର ଦାସ ।

ପୁରୀ ଜିଲ୍ଲାର ସାକ୍ଷୀଗାପାଳ ନିକଟବର୍ତ୍ତୀ ଶ୍ରୀରାମଚନ୍ଦ୍ରପୁର ଗ୍ରାମର ମହାଦେବ ବ୍ରହ୍ମା ଥିଲେ ଜଣେ ଉତ୍ତମ ଶିକ୍ଷକ । ତାଙ୍କ ସ୍ତ୍ରୀଙ୍କ ନାମ ଥିଲା ଶ୍ରଦ୍ଧବାଦେବୀ । ୧୮୭୯ ମସିହା ଫେବୃଆରୀ ମାସ ୧୨ ତାରିଖରେ ଉକ୍ତ ଦମ୍ପତିଙ୍କର ଜ୍ୟେଷ ପୁତ୍ର ଭାବେ ଜନ୍ନଗ୍ରହଣ କରିଥିଲେ ହରିହର । ମାତ୍ର ୫ ବର୍ଷ ବୟସରେ ହରିହର ମାତାଙ୍କୁ ହରାଇଲେ । ପିଲାଦିନୁ ପିତାଙ୍କ ଦ୍ୱାରା ଲାଳିତ ପାଳିତ ହୋଇ ସେ ପିତାଙ୍କଠାରୁ ନମ୍ରତା, ସତ୍ୟବାଦିତା ଇତ୍ୟାଦି ସଦ୍ଗୁଣ ଆହରଣ କରିଥିଲେ ।

ପାଞ୍ଚବର୍ଷ ବୟସରେ ହରିହର ଗ୍ରାମ ପାଠଶାଳାରେ ଭଗବାନ ମହାନ୍ତିଙ୍କ ପାଖରେ ବାଲ୍ୟ ଶିକ୍ଷ୍ୟା ଆରୟ କଲେ। ଅସାଧାରଣ ସ୍ମରଣ ଶକ୍ତି ଥିବା ହରିହର ୩ବର୍ଷ ମଧ୍ୟରେ ପ୍ରାଥମିକ ଶିକ୍ଷା ଶେଷ କରି ଭର୍ଣ୍ଣାକୁଲାର ୟୁଲ୍ରେ ପଢିଲେ। ସବୁ ଶ୍ରେଣୀରେ ସେ ପ୍ରଥମ ହେଉଥିଲେ। ୟୁଲ୍ ପାଠ ସଂଗେ ସଂଗେ ସେ ସଂସ୍କୃତ ଅଧ୍ୟୟନ କଲେ। ଅତିକମ ବୟସରୁ ସେ ଅମରକୋଷ ଓ ଚାଣକ୍ୟ ନୀତିଶ୍ଳୋକ ପ୍ରଭୃତି ମୁଖସ୍ଥ କରି ଏପରି ସୁଲଳିତ କଣ୍ଠରେ ଗାଉଥିଲେ ଯେ ଲୋକେ ତାହା ଶୁଣି ମୁଗ୍ଧ ହୋଇଯାଉଥିଲେ। ୪ବର୍ଷ ପରେ ହରିହର କୃତିତ୍ୱର ସହ ଭର୍ଣ୍ଣାକୁଲାର ପାଶ୍ କରି ମାସିକ ଟ .୪ ଙ୍କା ବୃତ୍ତି ପାଇଲେ। ଏହା ପୂର୍ବରୁ ତାଙ୍କ ଅଞ୍ଚଳରେ କେହି ଜଣେ ବୃତ୍ତି ପାଇ ନଥିଲେ ତେଣୁ ତାଙ୍କୁ ଚାରିଆଡେ ଖୁବ ପ୍ରଶଂସା ମିଳିଲା।

ଏହାପରେ ହରିହର ପୁରୀ ଜିଲ୍ଲା ୟୁଲ୍ରେ ନାମ ଲେଖାଇଲେ। ପୁରୀ ଜିଲ୍ଲା ୟୁଲ୍ରେ ସେତେବେଳେ ଗୋପବନ୍ଧୁ ପଢ଼ୁଥାନ୍ତି। ହରିହର ତାଙ୍କୁ ଗୁରୁ ପରି ମାନୁଥାନ୍ତି। ଗୋପବନ୍ଧୁ ବି ହରିହରଙ୍କୁ ସାନଭାଇ ଭଳି ସ୍ନେହ କରୁଥାନ୍ତି। ଛାତ୍ର ହିସାବରେ ହରିହର ସରଳ ଓ ବିନୟୀ ଥିଲେ। ଚରିତ୍ର ଗଠନ ଦିଗରେ ସେ ସତତ ଦୃଷ୍ଟି ଦେଉଥିଲେ। ମିଥ୍ୟା କହିବାକୁ ସେ ଘୋର ଅପରାଧ ବୋଲି ମନେ କରୁଥିଲେ। ଛାତ୍ରାବସ୍ଥାରେ ତାଙ୍କର ପରିଧାନ ଥିଲା ତନ୍ତବୁଣା ଲୁଗା ଓ ଚାଦର। ସେ ଅତ୍ୟନ୍ତ ନିରାଡମ୍ବର ଜୀବନ ଯାପନ କରୁଥିଲେ।

ମାଇନର ପାଶ୍ କରି ଅଷ୍ଟମ ଶ୍ରେଣୀରେ ପଢିଲା ବେଳକୁ ସେ ଅଜା ଓକିଲ ହରି ମିଶ୍ରଙ୍କ ଘରେ ରହି ପାଠ ପଢିଲେ । ଶ୍ରୀ ମିଶ୍ରଙ୍କ ଓକିଲାତି ରୋଜଗାର ଦେଖି ହରିହରଙ୍କ ପିତା ମହାଦେବ ବ୍ରହ୍ମା ନିଜ ପୁଅକୁ ଭବିଷ୍ୟତରେ ଜଣେ ଓକିଲ ହେବାକୁ ଇଛା ପୋଷଣ କରିଥିଲେ ।

ଥରେ ରଥଯାତ୍ରା ସମୟରେ ପୁରୀରେ ପ୍ରବଳ ହଇଜା ଲାଗି ଶହ ଶହ ଲୋକ ମୃତ୍ୟୁ ମୁଖରେ ପଡିଲେ । ହରିହର ନିଜେ କେତେକ ସାଥୀଙ୍କୁ ନେଇ ଏକ ସେବାବାହିନୀ ଗଢି ରୋଗୀମାନଙ୍କୁ ଡାକ୍ତରଖାନା ନେବା, ସେମାନଙ୍କର ମଳମୂତ୍ର ସଫା କରିବା, ଔଷଧ ଦେବା, ପଥି ରାନ୍ଧି ଖୁଆଇବା, ବିଶୁଦ୍ଧ ପାନୀୟ ଜଳ ଯୋଗାଇବା ଇତ୍ୟାଦି କାର୍ଯ୍ୟ କଲେ । ଏଭଳି ମହତ କାର୍ଯ୍ୟ ଲାଗି ସେ ବହୁ ପ୍ରସଂଶିତ ହୋଇଥିଲେ । ଛୁଟିରେ ଗାଆଁକୁ ଗଲେ ରୋଗୀମାନଙ୍କର ସେବା କରିବା, ମେଳା ମହୋସ୍ସବ ଇତ୍ୟାଦିରେ ସହଯୋଗ କରିବା ସହ ପୁନିଅଁ ପର୍ବରେ ଘର ଘର ବୁଲି ସମଞ୍ଢଙ୍କୁ ସଙ୍ଖୋଳି ଆସୁଥିଲେ । ହେଲେ ସେ ପାଠ ପଢ଼ାରେ କେବେ ଅବହେଳା କରୁ ନଥିଲେ । ଶ୍ରେଶୀରେ ସର୍ବଦା ପ୍ରଥମ ସ୍ଥାନ ଅଧିକାର କରୁଥିଲେ । ସ୍କୁଲ୍ରେ ପୁରସ୍କାର ବିତରଣୀ ଉସବମାନଙ୍କରେ ଏତେ ପୁରସ୍କାର ପାଉଥିଲେ ଯେ ଏକାକୀ ସେ ସବୁ ବୋହି ଆଣି ପାରୁନଥିଲେ ।

୧୯୦୧ ମସିହାରେ କୃତିତ୍ୱର ସହ ମାଟ୍ରିକ୍ୟୁଲେସନ ପାଶ୍ କରି କଟକ ରେଭେନ୍ସା କଲେଜରେ ଏଫ. ଏ ପଢିଲେ । ଚରିତ୍ରବାନ ହରିହରଙ୍କ କୃତୀ ଛାତ୍ର ଭାବରେ କଲେଜରେ ସୁନାମ ଥିଲା । ମାସିକ ଛାତ୍ର ବୃତ୍ତି ପାଉଥିଲେ । ତଥାପି ପିତାଙ୍କ ଉପରେ ବୋଝ ନହେବା ପାଇଁ ସେ ଆହେବ ସାହେବଙ୍କୁ ଟ୍ୟୁସନ କରି ମାସିକ ୧୫ ଟଙ୍କା ଆଶି ନିଜର ଖର୍ଚ ତୁଲାଉଥିଲେ । ଏହି ସମୟରେ ବି.ଏ. ପଢ଼ୁଥିବା ଓ ଉଭୟ ଏକା କୋଠରୀରେ ରହୁଥିବା ଗୋପବନ୍ଧୁ ଦାସଙ୍କ ସହ ସେ ଘନିଷ ସମ୍ପର୍କରେ ଆସିଲେ । ବିଭିନ୍ନ ଆଲୋଚନା କରି ଦୁହେଁ ଦେଶକୁ ସାଧୀନ କରିବା ପାଇଁ ସଂକଳ୍ପବଦ୍ଧ ହେଲେ ।

ପଞ୍ଚସଖା

ରେଭେନ୍ସା କଲେଜରେ ଏହି ସମୟରେ ହରିହରଙ୍କ ଦଦେଇ ପୁଅ ଭାଇ ନୀଳକଷ ଏବଂ ଆଉ ଜଣେ ସାଥୀ ଅନନ୍ତ ମିଶ୍ର ଯୋଗଦେଲେ। ଏହି ୪ ଜଣ ଦିନେ ଗୋପବନ୍ଧୁଙ୍କ ଘର ପାଖ ଭାର୍ଗବୀ ନଦୀ କୂଳରେ ବସି ବିଚାର କରି ସ୍ଥିର କଲେ ଯେ, ଜ୍ଞାନ ଅର୍ଜନ ପାଇଁ ପାଠ ପଢିବେ। ନିଜ ସାର୍ଥ ପାଇଁ ସରକାରୀ ଚାକିରି କରିବେ ନାହିଁ। ଜୀବନରେ ଦେଶ ପାଇଁ କିଛି କାମ କରି ଜନ୍ମହେଲା ବେଳେ ଦେଶକୁ ଯାହା ଦେଖିଥିଲେ, ତା'ଠାରୁ ଉନ୍ନତିପ୍ରାସ୍ତ ଦେଖି ମରିବେ। ପରେ ସତ୍ୟବାଦୀ ବନବିଦ୍ୟାଳୟରେ ଗୋଦାବରୀଶ ମିଶ୍ର ଯୋଗଦେବାରୁ ଗୋପବନ୍ଧୁ, ହରିହର, ନୀଳକଷ, କୃପାସିନ୍ଧୁ ଓ ଗୋଦାବରୀଶ ପଞ୍ଚସଖା ରୂପେ ପରିଚିତ ହେଲେ।

ବି.ଏ. ପାଶ ପରେ ଗୋପବନ୍ଧୁଙ୍କ ପରାମର୍ଶକ୍ରମେ ହରିହର କଲିକତାରେ ଓକିଲାତି ପଢ଼ା ଶେଷ କଲେ, ମାତ୍ର ଓକିଲାତି ବ୍ୟବସାୟ ସତ୍ୟ ଓ ନ୍ୟାୟ ଉପରେ ପ୍ରତିଷିତ ନୁହେଁ ବୋଲି ଉପଲବ୍ଧି କରି ମିଥ୍ୟା ବ୍ୟବସାୟ କରିବେ ନାହିଁ ଭାବି ଶେଷ ପରୀକ୍ଷା ନ ଦେଇ ଘରକୁ ଫେରି ଆସିଲେ।

ବିବାହ ଓ ଶିକ୍ଷକତା

ପୁରୀ ଜିଲ୍ଲା ୟୁଲ୍ରେ ପଢୁଥିବାବେଳେ ହରିହରଙ୍କର ଅନନ୍ତ ମିଶ୍ରଙ୍କ ଭଉଶୀଙ୍କ ସହ ବିବାହ ହୋଇଥିଲା । ମାତ୍ର ଥରକ ପାଇଁ ଦେଖାସାକ୍ଷାତ ହୋଇନଥିବା ଉକ୍ତ ସ୍ତ୍ରୀଙ୍କର ଅକାଳ ବିୟୋଗ ହେଲା। ଏହାପରେ ସେ ଦ୍ୱିତୀୟ ବିବାହ କଲେ। ପରେ ପରେ ତାଙ୍କ ବୃଦ୍ଧ ପିତାଙ୍କର ମୃତ୍ୟୁ ହେଲା। ପରିବାର ଭରଣ ପୋଷଣ ପାଇଁ ସେ ପୁରୀ ଜିଲ୍ଲା ୟୁଲରେ ଅସ୍ଥାୟୀ ଶିକ୍ଷକ ରୂପେ ଯୋଗଦେଲେ। ସ୍କୁଲ କର୍ତ୍ତୃପକ୍ଷ ତାଙ୍କୁ ସ୍ଥାୟୀ କରିବାକୁ ଇଛା କରିବାରୁ ପୂର୍ବ ଶପଥ ସ୍ମରଣ କରି ସେ ସରକାରୀ ୟୁଲ୍ରେ ରହିବାକୁ ମନା କରି ନୀଳଗିରିର ଏକ ପ୍ରଞାବିତ ହାଇୟୁଲରେ ସହକାରୀ ଶିକ୍ଷକ ରୂପେ ଯୋଗଦେଲେ। ଉତ୍କଳମଣି ଗୋପବନ୍ଧୁ କିଛିଦିନ ପାଇଁ ସେଠାରେ ହେଡମାଷ୍ଟର ଭାବରେ ଯୋଗଦେଇ ପୁଣି ଓକିଲାତି କରିବା ପାଇଁ ଛାଡ଼ି ଚାଲିଆସିଲେ। ସେତେବେଳେ ଗଡଜାତ ଷ୍ଟେଟର ପଲିଟିକାଲ ଏକେଷ୍ଟ ଥାଆନ୍ତି କବତଡନ ରାମସେ। ସେ ଶିକ୍ଷକମାନଙ୍କର ସାଧୀନ ମନୋଭାବ ଠଉରାଇ ଏହା ରାଜତନ୍ତ୍ର ପ୍ରତି ବିପଦ ବୋଲି ମନେ କରି ନୀଳଗିରି ଭଳି ଏକ ଛୋଟ ଷ୍ଟେରେ ହାଇସ୍କୁଲ ନ କରିବା ପାଇଁ ନୀଳଗିରି ରାଜାଙ୍କୁ ପରାମର୍ଶ ଦେଲେ। ସ୍କୁଲ ଭାଙ୍ଗିଗଲା। ହରିହର

[ii]

ସେଠାରୁ ଆସି କିଛିଦିନ କଟକର ମିଶନ ୟୁଲ୍ ଓ ପରେ ୧୯୦୬ ମସିହାରୁ ପ୍ୟାରୀମୋହନ ଏକାଡେମୀରେ ସ୍ଥାୟୀ ଶିକ୍ଷକ ରୂପେ ନିଯୁକ୍ତ ହେଲେ। ଅଙ୍କ ଓ ଇଂରାଜୀ ଶିକ୍ଷାଦାନ କରୁଥିବା ହରିହରଙ୍କର ସରଳ, ନିଷ୍ପପଟ ସଭାବ, ଆଦର୍ଶ ଚରିତ୍ରବଭା, ବିନମ୍ରତା, କଷ୍ଟସହିଷ୍ତୁତା ପ୍ରଭୁତି ଗୁଣ ଯୋଗୁଁ ସେ ସମଞଙ୍କର ଭକ୍ତିଭାଜନ ହୋଇପାରିଲେ। ସେ ଏକ ସ୍ୱେଚ୍ଛାସେବକ ବାହିନୀ ଗଢି ବନ୍ୟା ମରୁଡି ବେଳେ ଚୁଡ଼ାଚାଉଳ ଦେଇ ବିପନ୍ନ ଲୋକଙ୍କୁ ସାହାଯ୍ୟ କରୁଥିଲେ।

ସତ୍ୟବାଦୀ ବନବିଦ୍ୟାଳୟ

୧୯୦୯ ମସିହାରେ ଗୋପବନ୍ଧୁଙ୍କ ଉଦ୍ୟମରେ ସତ୍ୟବାଦୀ ବନ ବିଦ୍ୟାଳୟ ଖୋଲିଲା । ଏମ.ଏ. ପାଶ କରି ନୀଳକଶ୍ଧ ଦାସ ସେଠାରେ ପ୍ରଧାନ ଶିକ୍ଷକ ହୋଇଥାନ୍ତି । ଗୋପବନ୍ଧୁଙ୍କ ଇଛା ମୁତାବକ ହରିହର ସତ୍ୟବାଦୀ ବକୁଳ, ଛୁରୀଅନା ପରିବେଷ୍ଟିତ ବନ ବିଦ୍ୟାଳୟରେ ଯୋଗ ଦେଲେ ୧୯୧୨ ମସିହାରେ ।

ଉକ୍ତ ବିଦ୍ୟାଳୟର ଛାତ୍ରାବାସରେ ଚାରିଶହ ଛାତ୍ର ରହୁଥିଲେ । ଆଚାର୍ଯ୍ୟ ହରିହର ହିଁ ସମୟଙ୍କ ତତ୍ତ୍ୱ ନେଉଥାନ୍ତି । ଗୋଟିଏ ଛୋଟ ବଖରାରେ ଖଷ୍ତେ ଖଟ ପକାଇ ସେ ଶୋଉଥିଲେ । କେଇଖଷ୍ତ ଲୁଗା, କାମିଜ ରଖିବା ପାଇଁ ଗୋଟିଏ ଭଙ୍ଗ ଦଦରା ଟ୍ରଙ୍କ, ଆଉ ଅଲଗୁଣୀଟିଏ ତାଙ୍କର ଥିଲା ସମ୍ବଳ । ଦୈନିକ ଭାର ୪ଟାରୁ ଉଠି, ନିତ୍ୟକର୍ମ ପରେ ପିଲାମାନଙ୍କ ଉଠିବା ପାଇଁ ଘଷ୍ଟା ବଜାଉଥିଲେ ସେହି ବ୍ରାହ୍ମ ମୁହୁର୍ତ୍ତରେ ସେ ଇଷ୍ଟ ବନ୍ଦନା ଓ ଶ୍ଳୋକ ଆବୃତ୍ତି କରୁଥିଲେ । ଜଣା ପଡୁଥିଲା ଏହା ଯେପରି ଛାତ୍ରାବାସ ନୁହେଁ, ଏକ ମୁନି ଆଶ୍ରମ ।

ସତ୍ୟବାଦୀ ବନବିଦ୍ୟାଳୟରେ ବିଦ୍ୟାଭ୍ୟାସ ସହ ଲୁଗା ବୁଣା, ବଢ଼େଇ କାମ, କୁଞି କସରତ ପ୍ରଭୃତି ବିଭିନ୍ନ କାର୍ଯ୍ୟ ଛାତ୍ରମାନେ ଅଭ୍ୟାସ କରୁଥିଲେ। ହରିହରଙ୍କ ପ୍ରଭାବରେ ଆନ୍ତରିକତାର ସହ ଏହାକୁ ସମଞେ ସମ୍ପାଦନା କରୁଥିଲେ। ଦୂରଦୂରାନ୍ତର ପିଲା ତାଙ୍କ ସ୍ନେହ, ଆଦରରେ ବାନ୍ଧି ହୋଇଯାଉଥିଲେ। କେହି ରୋଗରେ ପଡିଲେ ହରିହର ନିଜେ ସେମାନଙ୍କର ସେବା ଶୁଶ୍ରଶା କରୁଥିଲେ।

ଜଶେ ଉଚ୍ଚକୋଟୀର ଶିକ୍ଷକ ହିସାବରେ ଙ୍କରାଜୀ ଶିକ୍ଷାକୁ ସହଜ, ସରଳ ଓ ବୋଧଗମ୍ୟ କରିବା ପାଇଁ ସେ "Child's Easy First Grammar" ପୁଞକ ରଚନା କରିଥିଲେ । ତାହା ଏବେବି ଛାତ୍ରମାନଙ୍କର ପଥପ୍ରଦର୍ଶକ ହୋଇ ରହିଛି । ହରିହର ଅତ୍ୟନ୍ତ ଈଶ୍ୱର ବିଶ୍ୱାସୀ ଥିଲେ । ପ୍ରାର୍ଥନା କଲା ବେଳେ ତାଙ୍କ ଆଖିରୁ ଲୁହ ଝରି ଆସୁଥିଲା ।

ପ୍ରତ୍ୟକ୍ଷ ରାଜନୀତି

୧୯୨୦ ମସିହାରେ ଲାହୋରଠାରେ ଅନୁଷ୍ଠିତ ଜାତୀୟ ଙ୍କଗ୍ରେସ ଅଧିବେଶନରେ ଯୋଗଦେଇ ଗୋପବନ୍ଧୁ ଙ୍କଗ୍ରେସ ଆନ୍ଦୋଳନ ସହିତ ସାମିଲ ହେଲେ । ଶିକ୍ଷା କ୍ଷେତ୍ରରେ ନୂଆ ଧରଣର ମଶିଷ ଗଢିବା ପାଇଁ, ନୂତନ ଶିକ୍ଷାନୀତି ଢାଞ୍ଚାରେ ସତ୍ୟବାଦୀ ବନ ବିଦ୍ୟାଳୟକୁ ଜାତୀୟ ବିଦ୍ୟାଳୟରେ ପରିଣତ କରିବାକୁ ଗୋପବନ୍ଧୁଙ୍କ ସହ ଆଚାର୍ଯ୍ୟ ମହାଶୟ ଲାଗି ପଡ଼ିଲେ । କିନ୍ତୁ ଏହା ଏକ ସରକାର ବିରୋଧୀ ଅନୁଷାନ ଭାବି ସରକାର ବିଦ୍ୟାଳୟର ସୀକୃତି ପ୍ରତ୍ୟାହାର କରିନେଲେ ।

ଶିକ୍ଷାନୁଷାନଟି ବନ୍ଦ ହୋଇଗଲା । ସେତେବେଳକୁ ହରିହରଙ୍କ ଦ୍ୱିତୀୟ ସ୍ତ୍ରୀଙ୍କର ମଧ୍ୟ ବିୟୋଗ ଘଟିଲା । ଏହାପରେ ସେ ଆଉ ବିବାହ ନକରି ସଂସାର ଜଞ୍ଜାଳରୁ ମୁକ୍ତ ହୋଇ ବ୍ରହ୍ମଚାରୀ ହେଲେ । ଦେଶ ଓ ଜାତିର ସେବାରେ ନିଜକୁ ସମ୍ପୂର୍ଣ୍ଣ ଉସ୍ପର୍ଗ କଲେ ।

ବିଧାବାଶ୍ରମ ପ୍ରତିଷ୍ଠା

ଗୋପବନ୍ଧୁଙ୍କ ପରାମର୍ଶ କ୍ରମେ ଆଚାର୍ଯ୍ୟ ମହାଶୟ ପୁରୀରେ ଏକ "ବିଧବାଶ୍ରମ" ଖୋଲି ଅସହାୟା ବିଧବାମାନଙ୍କ ରକ୍ଷଣାବେକ୍ଷଣ କରିବା ସଂଗେ ସଂଗେ ଗାନ୍ଧିଜୀଙ୍କ ରଚନାତ୍ମକ କାର୍ଯ୍ୟକ୍ରମ ଖଦୀ, ନିଶା ନିବାରଣ, ଅୟୃଶ୍ୟତା ନିବାରଣ ଆଦି କାର୍ଯ୍ୟ ଚଳାଇଲେ। ବିଶିଷ୍ଟ ସମାଜସେବୀ ମୁରାରୀ ତ୍ରିପାଠୀଙ୍କ ସହଯୋଗରେ ପରିଚାଳିତ ଏହି ଅନୁଷାନ ପୁରୀର ସାମାଜିକ ଜୀବନରେ ଏକ ନୂତନ ଜାଗରଣ ସୃଷ୍ଟି କରିଥିଲା।

[iii]

ଗୋପବନ୍ଧୁଙ୍କ ସ୍ମୃତି ରକ୍ଷା

୧୯୨୮ ମସିହାରେ ଗୋପବନ୍ଧୁଙ୍କର ଦେହାନ୍ତ ପରେ ପ୍ରିୟ ସଖାଙ୍କ ଅଭାବ ମର୍ମେ ମର୍ମେ ଅନୁଭବ କଲେ ଆଚାର୍ଯ୍ୟ ହରିହର । ଗୋପବନ୍ଧୁଙ୍କ ସ୍ମୃତି ରକ୍ଷା ପାଇଁ ଭିଙ୍ଗାରପୁର ଜମିଦାର ୧୪ ଏକର ଜମି ଯୋଗାଇ ଦେଲେ । ଏଥିରେ "ଗୋପବନ୍ଧୁ ସେବା ସଦନ" ନାମରେ ଏକ ଅନୁଷାନ ଗଢ଼ାଯାଇ ଖଦୀର ପ୍ରସାର ଓ ଅନ୍ୟାନ ସେବା କାର୍ଯ୍ୟ କରାଗଲା । ଆଚାର୍ଯ୍ୟ ହରିହର ହେଲେ ଏହାର ମୁଖ୍ୟ ପରିଚାଳକ ।

ତତ୍କାଳୀନ ଙ୍କଗ୍ରେସର ବଡ଼ ନେତା ଗୋପବନ୍ଧୁ ଚୌଧୁରୀ ଅନୁରୋଧ କରିବାରୁ ସେ କଟକର "ସରାଜ୍ୟ ଆଶ୍ରମ"ରେ ରହି ଦେଶର ସାଧୀନତା ପାଇଁ କର୍ମୀମାନଙ୍କୁ ତାଲିମ ଦେଲେ ଓ ପରେ ପରେ ନିଜେ ମଧ୍ୟ ସାଧୀନତା ସଂଗ୍ରାମର ନେତୃତ୍ୱ ନେଲେ ।

ଇଞ୍ଚୁଡ଼ିରେ ଲବଣ ସତ୍ୟାଗ୍ରହ

୧ ୯୩୦ ମସିହା ଅପ୍ରେଲ୍ ୬ ତାରିଖରେ ଅନେକ ସତ୍ୟାଗ୍ରହୀଙ୍କ ସହ ଗୋପବନ୍ଧୁ ଚୌଧୁରୀ ଓ ଆଚାର୍ଯ୍ୟ ହରିହର ଲୁଣ ମାରିବାକୁ ଇଞ୍ଚୁଡି ଅଭିମୁଖେ ଯାତ୍ରାକଲେ । ବାଟରେ ପୂର୍ବର ଏକ ଓ୍ୱାରେଷ୍ଟ ବଳରେ ଗୋପବାବୁ ଗିରଫ ହୋଇଯିବାରୁ ହରିହର ହଜାର ହଜାର ସତ୍ୟାଗ୍ରହୀଙ୍କ ନେତୃତ୍ୱ ନେଇ ଇଞ୍ଚୁଡ଼ିରେ ଲୁଣ ମାରିଲେ । ଲୁଣମରା ଆଇନ ଅମାନ୍ୟ ଯୋଗୁଁ ହରିହରଙ୍କୁ ଗିରଫ କରାହେଲା ଓ ଓଡ଼ିଶାର ଏହି ବିରାଟ ଆନ୍ଦୋଳନରେ ସେ ହେଲେ ପ୍ରଥମ ସତ୍ୟାଗ୍ରହୀ ।

ଆଚାର୍ଯ୍ୟ ମହାଶୟ ଗିରଫ ହୋଇ ହଜାରୀବାଗ ଜେଲ୍ରେ ରହିଲେ ଓ ଗାନ୍ଧୀ ଇରଉଇନ ଚୁକ୍ତି ବଳରେ ସେ ମୁକ୍ତ ହୋଇ ରାଜ୍ୟକୁ ଫେରି "ଓଡିଶା ପ୍ରାଦେଶିକ ସମର କମିଟି"ର ଅଧ୍ୟକ୍ଷ ହେଲେ। ପଷ୍ଠିତ ଗୋପବନ୍ଧୁ ଦାସ ଓ ନୀଳକଶ୍ଚ ଚୌଧୁରୀ ଏହାର ଯୁଗ୍ମ ସମ୍ପାଦକ ରହିଲେ। ଏହିମାନେ ଜାତୀୟ ଆଦୋଳନକୁ ଅଧିକ କ୍ରିୟାଶୀଳ କରାଇଲେ।

ଗାନ୍ଧୀ ସେବା ସଂଘ ଅଧିବେଶନ

ଦେଶର ସାଧୀନତା ଆନ୍ଦୋଳନ ଚାଲିଥିବାବେଳେ ଗାନ୍ଧିଙ୍ଗୀ ବିଧିବଦ୍ଧ ଭାବେ ଗଠନମୂଳକ କାର୍ଯ୍ୟ ଚଳାଇବା ପାଇଁ ସ୍ଥିର କଲେ । ଏଥିନିମନ୍ତେ ଦେଶର ବିଭିନ୍ନ ସ୍ୱେସ୍ଥାସେବୀ ସଂଗଠନର କର୍ମୀମାନଙ୍କୁ ନେଇ ଗଠିତ ଗାନ୍ଧୀ ସେବା ସଂଘରେ ବାବୂ ରାଜେନ୍ଦ୍ର ପ୍ରସାଦ, ଅବଦୁଲ ଗଫୁର ଖାଁ, ସର୍ଦ୍ଦାର ବଲୁଭ ଭାଇ ପଟେଲ ପ୍ରଭୃତି ଜାତୀୟଞ୍ଚରର ନେତାମାନଙ୍କ ସହ ଆଚାର୍ଯ୍ୟ ହରିହର ମଧ୍ୟ ସଭ୍ୟ ଥିଲେ । ୧୯୩୮ ମସିହା ମାର୍ଚ୍ଚ ମାସ ୨୫ ତାରିଖ ଦିନ ପୁରୀ ଜିଲ୍ଲା ଡେଲାଙ୍ଗ ଷ୍ଟେସନ ନିକଟବର୍ତ୍ତୀ ବେରବୋଇଠାରେ ଗାନ୍ଧୀ ସେବା ସଂଘର ଏକ ଅଧିବେଶନ ବସିଥିଲା ଗାନ୍ଧିଜୀ । ଏଠାରେ ସାତ ଦିନ ରହିଥିଲେ । ମୁଖ୍ୟତଃ ହରିହରଙ୍କ ପରିଚାଳନାରେ ଏହି ଅଧିବେଶନ ଓ ବିରାଟ ଖଦୀ ଓ ଗ୍ରାମୋଦ୍ୟୋଗ ପ୍ରଦର୍ଶନୀକୁ ଉଦଘାଟନ କରି ଗାନ୍ଧିଜୀ ଏହାର ଉଛୁସିତ ପ୍ରଶଂସା କରିଥିଲେ ।

ବେରବୋଇଠାରେ ଗାନ୍ଧିଜୀ ତାଙ୍କର ହାତବାଡ଼ୀ ଖଶ୍ଢକ କେଉଁଠି ହଜାଇ ଦେବାରୁ ହରିହର ତାଙ୍କୁ ସରୁ ବାଉଁଶରେ ବାଡ଼ିଟିଏ ତିଆରି କରିଦେଲେ । ଗାନ୍ଧିଜୀ ତାକୁ ଆଗ୍ରହର ସହ ନେଇ ବ୍ୟବହାର କଲେ ଓ ଗଲାବେଳକୁ ସାଙ୍ଗରେ ନେଇଗଲେ ।

ହରିଜନ ସେବା

ଙ୍କରେଜ ସରକାରଙ୍କ ଯୁଦ୍ଧ ଉଦ୍ୟମକୁ ବିରୋଧ କରି ହରିହର ବ୍ୟକ୍ତିଗତ ସତ୍ୟାଗ୍ରହ କରି ଗିରଫ ହୋଇ ଜେଲ ଗଲେ । ଜେଲରୁ ଫେରିଲା ଦିନ ଗାନ୍ଧିଜୀ ଯାଜପୁର ସବ୍ଡ଼ିଭିଜନ୍ର ବରୁଆଁ ପୁରୁଷୋତ୍ତମପୁରଠାରେ ହରିଜନ ପଦଯାତ୍ରା ଆରୟ କରୁଥାନ୍ତି । ସେଠାରେ ଗାନ୍ଧିଜୀ ହରିହରଙ୍କୁ ଦେଖି ଅତ୍ୟନ୍ତ ଖୁସି ହେଲେ । ଅୟୃଶ୍ୟତା ସମ୍ପର୍କରେ ମହାତ୍ମା ଗାନ୍ଧୀଙ୍କ ଭାଷଣରେ ଉଦ୍ବୁଦ୍ଧ ହୋଇ ଆଚାର୍ଯ୍ୟ ହରିହର ସମାଜରୁ ଛୁଆଁ ଅଛୁଆଁ ଭେଦ ଭାବ ଉଠାଇବା ପାଇଁ ସଂକଳ୍ପବଦ୍ଧ ହେଲେ । ବହୁଦିନ ଧରି ସେ "ହରିଜନ ସେବକ ସଂଘ"ର ସଭାପତି ରହି ଓଡ଼ିଶାରେ ଗଠନମୂଳକ କାର୍ଯ୍ୟରେ ଲିସ୍ତ ଥିବା କର୍ମୀମାନଙ୍କୁ ତାଲିମ ଦେଉଥିଲେ ।

ମହାତ୍ମା ଗାନ୍ଧୀଙ୍କ ପ୍ରବର୍ତ୍ତିତ ମୌଳିକ ଶିକ୍ଷାର ପ୍ରସାର ପାଇଁ ଆମ ରାଜ୍ୟରେ ଗଠନ କରାଯାଇଥିବା "ମୌଳିକ ଶିକ୍ଷା ପରିଷଦ"ର ଆଚାର୍ଯ୍ୟ ମହାଶୟ ଥିଲେ ସଭାପତି ।

[iv]

୧୯୪୦ ମସିହାରେ ଆଚାର୍ଯ୍ୟ ହରିହରଙ୍କୁ ଷାଠିଏ ବର୍ଷ ପୂର୍ଣ୍ଣ ହୋଇଗଲା। ତାଙ୍କର ଷଷ୍ଟି ପୂର୍ଣ୍ଣି ଜୟନ୍ତୀ ଅବସରରେ ହରିଜନମାନଙ୍କର ସେବା ଉଦ୍ଦେଶ୍ୟରେ ପାଞ୍ଚହଜାର ଟଙ୍କାର ଏକ ଥଳି ଉପହାର ପ୍ରଦାନ କରାଯାଇଥିଲା। ଜୟନ୍ତୀ ଉଦ୍ଦେଶ୍ୟରେ ପ୍ରକାଶିତ "ଶ୍ରଦ୍ଧାଞ୍ଜଳି" ପୁଷ୍ତକ ପାଇଁ ମହାତ୍ମା ଗାନ୍ଧୀ ଲେଖିଥିଲେ "ଆଚାର୍ଯ୍ୟ ହରିହରଙ୍କ ଷଷ୍ଟି ପୂର୍ତ୍ତି ଉସବରେ ଯୋଗ ଦେବାକୁ ଭାରି ଇଛା ହେଉଛି। ସେ ହେଉଛନ୍ତି ଆୟମାନଙ୍କ ମଧ୍ୟରେ ଜଣେ ନିଃସାର୍ଥପର ସଚ୍ଚା କର୍ମୀ। ଜନ୍ନଭୂମିର ସେବା କରିବା ପାଇଁ ଭଗବାନ ତାଙ୍କୁ ଦୀର୍ଘାୟୁ କରନ୍ତୁ।" ତଃ ରାଜେନ୍ଦ୍ର ପ୍ରସାଦ ପରବର୍ତ୍ତୀ କାଳରେ ଭାରତର ପ୍ରଥମ ରାଷ୍ଟ୍ରପତି ହେଲେ। ସେ ଲେଖିଥିଲେ "ଆଚାର୍ଯ୍ୟ ହରିହରଙ୍କ ଜୟନ୍ତୀ ପାଳନ ହେଉଥିବା ଶୁଣି ମୁଁ ଅତ୍ୟନ୍ତ ଖୁସି। ତାଙ୍କର ସାଭ୍ୱିକ ଜୀବନଧାରାର ପ୍ରଭାବ ଆଉ କାହା ଉପରେ ପଡୁ ନ ପଡୁ, ମୋ ଉପରେ ବେଶ୍ ପ୍ରଭାବ ପକାଇ ପାରିଛି। ସେ ତାଙ୍କର ସମସ୍ତ ଜୀବନ ଜନତାର ସେବାରେ ନିୟୋଗ କରି ଆସିଛନ୍ତି ସେଥିପାଇଁ ସେ କେବଳ ଉତ୍କଳର ନୁହଁନ୍ତି, ସମଗ୍ର ଦେଶବାସୀଙ୍କର ପୃକ୍ୟ।"

ଭାରତଛାଡ଼ ଆନ୍ଦୋଳନ

୧୯୪୨ ମସିହା ଭାରତଛାଡ଼ ଆନ୍ଦୋଳନରେ ଯୋଗଦେଇ ହରିହର, ଗୋପବନ୍ଧୁ ଚୌଧୁରୀ ଓ କୃପାସିନ୍ଧୁ ହୋତା ପ୍ରଭୃତିଙ୍କ ସହ ଗିରଫ ହୋଇ ବ୍ରହ୍ମପୁର ସେଷ୍ଟ୍ରାଲ ଜେଲ୍ରେ ରହିଲେ। ଜେଲରେ ଥିବାବେଳେ ପ୍ରତ୍ୟହ ଭୋର୍ରୁ ଉଠି ଶ୍ରୀମଭାଗବତ, ଗୀତା ପାଠ କରୁଥିଲେ। ଦୁଇଘଷ୍ଟା ଧରି ବନ୍ଦୀମାନଙ୍କୁ ଗୀତାର ସାରତତ୍ତ୍ୱ ବୁଝାଇବା ଥିଲା ଆଚାର୍ଯ୍ୟ ମହାଶୟଙ୍କର ଦୈନନ୍ଦିନ କାର୍ଯ୍ୟ। ଏହି ସମୟରେ ସେ "ଗୀତା"ର ସମ୍ପୂର୍ଣ୍ଣ ଟୀକା ମଧ୍ୟ ରଚନା କରିଥିଲେ। ସୂତାକଟା, ବଗିଚାକାମ କରିବା ସହ ଜେଲର ପାକଶାଳରେ ରୋଷେଇ କାର୍ଯ୍ୟରେ ସେ ସାହାଯ୍ୟ କରୁଥିଲେ। ଏପରିକି ୩୦/୪୦ ଜଣ ବନ୍ଦୀଙ୍କ ପାଇଁ ସେ ଏକା ରୁଟି ତିଆରି କରି ପାରୁଥିଲେ।

୧୯୪୪ ମସିହାରେ ଆଚାର୍ଯ୍ୟ ମହାଶୟ ଜେଲ୍ରୁ ଖଲାସ ହେବାପରେ, ସକ୍ରିୟ ରାଜନୀତିରୁ ବିଦାୟ ନେଇ ସେବାମୂଳକ କାର୍ଯ୍ୟରେ ମନୋନିବେଶ କଲେ।

ସାଧୀନତା ପରେ ହରିହର ଗୋପବନ୍ଧୁ ଚୌଧୁରୀଙ୍କ ନେତୃତ୍ୱରେ ଦେଶ ଗଠନ କାର୍ଯ୍ୟରେ ବ୍ରତୀ ହୋଇ ଗାଁ ଗାଁ ବୁଲି ଖଦୀକାମ, ମୌଳିକ ଶିକ୍ଷାର ପ୍ରସାର, ଅୟୃଶ୍ୟତା ନିବାରଣ ଓ ଗ୍ରାମ୍ୟ କଳହର ଆପୋଷ ସମାଧାନ ପ୍ରଭୃତି କାର୍ଯ୍ୟରେ ଲାଗି ପଡ଼ିଲେ। ୧୯୫୫ ମସିହାରେ ବିନୋବାଜୀ ଓଡ଼ିଶାରେ ପଦଯାତ୍ରା କରିଥିଲେ। ୭୭ବର୍ଷ ବୟସରେ ଆଚାର୍ଯ୍ୟ ମହାଶୟ ତାଙ୍କ ସଂଗେ ବୁଲିଲେ। ଚାଲିବାକୁ ଅସମର୍ଥ ହେବାରୁ ତାଙ୍କୁ ଗାଡ଼ିରେ ଯିବାକୁ ଅନୁରୋଧ କରିବାରୁ ସେ ତାହା ପ୍ରତ୍ୟାଖ୍ୟାନ କରି ଦେଇଥିଲେ। ପୁରୀ ସର୍ବୋଦୟ ସମ୍ପିଳନୀ ପରେ ସେ ପୁଣି ପଦଯାତ୍ରାରେ ଗଞ୍ଜାମ, କୋରାପୁଟ ଜିଲ୍ଲାରେ ମଧ୍ୟ ବୁଲି ବୁଲି ଭୂଦାନ କାର୍ଯ୍ୟକୁ ଆଗେଇ ନେଇଥିଲେ।

ସେବାଗ୍ରାମ ସନ୍ଧିଳନୀ

୧୯୬୦ ମସିହା ମାର୍ଚ୍ଚ ମାସ ୨୬ ତାରିଖ "ସେବା ଗ୍ରାମ"ଠାରେ ଅନୁଷିତ ସର୍ବୋଦୟ ସମ୍ମିଳନୀରେ ସେ ସଭାପତିତ୍ୱ କରିଥିଲେ ସତ୍ୟ, ପ୍ରେମ, କରୁଣାର ପ୍ରତୀକ ଆଚାର୍ଯ୍ୟ ହରିହରଙ୍କ ଦର୍ଶନ ପାଇଁ ଓ ତାଙ୍କ ଭାଷଣ ଶୁଣିବା ପାଇଁ ଦେଶର ବିଭିନ୍ନ ପ୍ରାନ୍ତରୁ ହଜାର ହଜାର ଲୋକ ରୁଷ ହୋଇଥିଲେ। ଗାନ୍ଧିଜୀଙ୍କ ପରିକନ୍ଧିତ ସ୍ୱରାଜ୍ୟକୁ ଗାଆଁ ଗହଳର ଲୋକମାନଙ୍କ ପାଖରେ ପହଞ୍ଚାଇ ଦେବାପାଇଁ ସେଦିନ ସେ ଆକୁଳ ନିବେଦନ କରିଥିଲେ।

ଅପ୍ରେଲ ୨୪ ତାରିଖଠାରୁ ମୟୂରଭଞ୍ଜରୁ ପଦଯାତ୍ରା ଆରୟ କରି ବାଲେଶ୍ୱର, କେନ୍ଦୁଝର, ଢେଙ୍କାନାଳ, କଟକ, ପୁରୀ, ଗଂଜାମ ଦେଇ ୧୯୬୦ ମସିହା ମଇ ମାସ ୧୪ ତାରିଖରେ କୋରାପୁଟରେ ପହଞ୍ଚ ଜ୍ୱରରେ ଆକ୍ରାନ୍ତ ହେଲେ। କଟକ ଆସି ଚିକିହିତ ହେଲେ ଓ ପରେ ପୁରୀ ଯାଇ ଗୋପବନ୍ଧୁ ଭବନରେ ବିଶ୍ରାମ ନେଲେ।

୧୯୬୪ ଛାତ୍ର ଆନ୍ଦୋଳନ

୧୯୬୪ ଛାତ୍ର ଆନ୍ଦୋଳନ ସାରା ରାଜ୍ୟରେ ବ୍ୟାପିଗଲା। ପୁଲିସ ଗୁଳିରେ ଛାତ୍ରମାନେ ମୃତାହତ ହେବା ଶୁଣି ଆନ୍ଦୋଳନ ବନ୍ଦ ନହେଲେ ସେ ଆମରଣ ଅନଶନ କରିବେ ବୋଲି ଚେତାଇ ଦେଲେ। ନିଜେ କଟକ ଆସି ପୂଜ୍ୟା ରମାଦେବୀଙ୍କୁ ସାଙ୍ଗରେ ନେଇ ଛାତ୍ରମାନଙ୍କୁ ବୁଝାଇବାରୁ ତାଙ୍କ ଉପସ୍ଥିତିରେ ଛାତ୍ରମାନେ ଆନ୍ଦୋଳନ ପ୍ରତ୍ୟାହାର କରିନେଲେ। ଏହାପରେ ସେ ପୂରୀ ଫେରିଗଲେ।

[v]

ସନ୍ନାନ ପ୍ରତି ବିତୃଷ୍ଠା

ଆଚାର୍ଯ୍ୟ ମହାଶୟ ଅତି ସରଳ ଜୀବନ ଯାପନ କରୁଥିଲେ । ମାନ ସନ୍ମାନ ପ୍ରତି ତାଙ୍କର ଆଦୌ ଆଗ୍ରହ ନଥିଲା । ୧୯୬୫ ମସିହାରେ ଉତ୍କଳ ବିଶ୍ୱବିଦ୍ୟାଳୟ ତରଫରୁ ହରିହରଙ୍କୁ ଦିଆଯାଇଥିବା ଡକ୍ଟରେଟ ଉପାଧିକୁ ସେ ନମ୍ରତାର ସହ ପ୍ରତ୍ୟାଖ୍ୟାନ କରି ଦେଇଥିଲେ । ସେ ସମଞଙ୍କୁ ସବୁବେଳେ କହୁଥିଲେ- "ଭଲ ମଣିଷ ହୁଅ" ।

ପଞ୍ଚସଖାଙ୍କ ମଧ୍ୟରେ ହରିହର ଥିଲେ ଶେଷ ସଖା । ୧୯୭୧ ମସିହା ଫେବୃଆରୀ ୧୨ ତାରିଖରେ ତାଙ୍କୁ ୯୪ ବର୍ଷ ଚାଲିଲା ସେ ଅସୁସ୍ଥ ହୋଇ ପଡିଲେ । ୧୯୭୧ ମସିହା ଫେବୃଆରୀ ୨୧ ତାରିଖ ସକାଳେ ସାକ୍ଷୀଗୋପାଳର ବକୁଳ ବନରେ ତାଙ୍କର ଚିତାନଳ ଜଳିଉଠିଥିଲା । ସମଗ୍ର ଜୀବନ ସେ ନାରାୟଣଙ୍କ ସେବାରେ ଉସ୍ପର୍ଗ କରିଥିଲେ । ତାଙ୍କର ଅନ୍ତିମ ବିଦାୟ ପରେ ଗୋଟିଏ ଯୁଗ ଶେଷ ହୋଇଗଲା ।

(ତଥ୍ୟସୂତ୍ର : ପ୍ରଫେସର ସର୍ବେଶ୍ୱର ଦାସ, ତଃ ପ୍ରଫୁଲ୍ଲ କୁମାର ପଟ୍ଟନାୟକ ଓ ନୃସିଂହ ଚରଣ ସାହୁ)

SERVICES AVAILABLE IN AHPGIC, CUTTACK

- 1. Radiation by advanced Radiotherapy machines like Linear Accelerator, CT Simulator and Brachytherapy
- 2. IPD services with enhanced Bed strength to 507
- 3. 30 beded Day Care Centre for Chemotherapy
- 4. PET CT Scan, Digital Mammography, CT Scan, Ultra Sonography, Endoscopy, MRI, IHC, Colonoscopy, Colposcopy, CT guided biopsy, Molecular tests, X-ray with portable facility
- 5. 24X7 hours Emergency services and Pathological investigations for cancer patients
- 6. Advanced Cancer surgeries and Laparoscopy surgeries in respect to Gynaecology services, Surgical Services and Head & Neck Services
- 7. Free supply of general and anti-cancer Drugs through NIRAMAYA
- 8. 20 bedded ICU facility for cancer patients
- 9. Pain & Palliative Care by specialist Doctors on six days a week
- 10. Free diet to all Indoor patients
- 11. Aahar Centre for patient attendants inside the premises
- 12. Dharmasala for patient attendants
- 13. Telemedicine Counseling to patients of different districts
- 14. All Hospital services are Free of Cost except Cabin charges
- 15. Post Graduate & M.Ch. Medical Education Courses
- 16. DMLT, DRTT & COTT diploma courses
- 17. Hospital information and management systems
- 18. Hospital based cancer registries and Patterns of care and survival studies for cancer patients
- 19. Cancer screening by organization of health camps
- 20. Central Library and E-Library services

TABLE OF CONTENTS

SL. NO. DEPARTMENT / DIVISION

PAGE NO.

1.	Governing Body	01
2.	Executive Committee	01
3.	Aims and objectives of the Institute	02
4.	From the desk of the Director	03
5.	Report from Dean & Principal	04
6.	AHPGIC at a Glance	06
7.	Hospital Services	07
8.	Cancer Screening & Awareness Camp	11
9.	Departmental Activities	12
a.	Anesthesiology	12
b.	Palliative Medicine	12
с.	Gynecologic Oncology	12
d.	Head & Neck Oncology	13
e.	Medical Oncology	14
f.	Medical Physics	14
g.	Pathology	15
h.	Radiodiagnosis	16
i.	Radiation Oncology	16
j.	Surgical Oncology	17
k.	Gastroenterology	17
Ι.	Dentistry	18
m.	Emergency Services	18
10.	Academic Activities	19
a.	Institutional Ethics Committee	19
b.	Institutional Review Board	22
с.	HBCR-POCSS	22
d.	National Cancer Grid	22
e.	Central Library	22
f.	Research Cell	23
11.	List of Major Equipments	24
12.	Human Resource	28
13.	Major Activities	33
14.	Photo Gallery	42
15.	Audited Annual Accounts	48

GOVERNING BODY

MEMBERS OF THE GOVERNING BODY

Chairman

Hon'ble Minister, Dept. of Health & Family Welfare, Govt. of Odisha

Vice Chairman

Commissioner-Cum-Secretary to Govt.of Odisha, Dept. of Health & Family Welfare *Members*

- 1. Hon'ble MP, Cuttack.
- 2. Hon'ble MLA, Choudwar-Cuttack
- 3. The Development Commissioner-Cum-Addl. Chief Secretary to Govt. of Odisha, Planning & Convergence Dept.
- 4. The Principal Secretary to Govt. of Odisha, Finance Dept.
- 5. The Joint Secretary, Ministry of Health & FW Dept, Govt. of India
- 6. Mission Director, National Health Mission, Odisha
- 7. Managing Director, Odisha State Medical Corporation Ltd., Odisha
- 8. Director of Medical Education & Training, Odisha
- 9. Director of Health Services, Odisha
- 10. Collector & District Magistrate, Cuttack
- 11. Dean & Principal, SCB Medical College & Hospital, Cuttack
- 12. Dean & Principal, AHPGIC, Cuttack

Convenor

Director, AHPGIC, Cuttack

EXECUTIVE COMMITTEE

MEMBERS OF THE EXECUTIVE COMMITTEE

Chairman

Commissioner-Cum-Secretary to Govt. of Odisha, Dept. of Health & Family Welfare

Members

- 1. The Development Commissioner-cum-The Additional Chief Secretary, Planning & Convergence Dept./ Representative, Govt. of Odisha
- 2. The Principal Secretary, Finance Dept. / Representative, Govt. of Odisha
- 3. The F.A.-cum-Addl. Secretary, Health & F.W. Dept., Govt. of Odisha
- 4. The Director of Medical Education & Training, Odisha
- 5. Dean & Principal, SCB Medical College & Hospital, Cuttack
- 6. Dean & Principal, AHPGIC, Cuttack

Convenor

Director, AHPGIC, Cuttack

AIMS AND OBJECTIVES

- (i) To conduct teaching activities in various approved fields, thrive for excellence in education, research and provide approved modern and advanced clinical services to cancer patients.
- (ii) To undertake Basic, Applied Research and Teaching in various fields of Oncology of highest standard as per norms and guide-lines of MCI/NMC.
- (iii) To produce quality trained man-power in various fields of Cancer including Medical Doctors, Para-Medics, Medical Physics and in all related fields of Oncology.
- (iv) To collaborate with other similar institutes of repute to increase the standard of teaching, research and clinical service.
- (v) To provide patient care in the form of both OPD and IPD services, Cancer screening, prevention and Community Oncology.
- (vi) To function as Nodal Institute for the state of Odisha for cancer care.
- (vii) To act as Regional Cancer Institute of the state.
- (viii) Training of peripheral doctors and paramedical staff.

AHPGIC ANNUAL REPORT • 2023 - 24

From the Desk of the Director... 🖄

- A 30 bedded Day Care services and Linear accelerator Machine were dedicated by the Hon'ble Chief Minister of Odisha on 06.10.2023
- Two new radiotherapy bunkers have been constructed and two more state of the art Linear Accelerators have installed for treatment under SCI program in 60–40 scheme which are used for precise and advanced radiotherapy treatment of cancer. There are four state of the art LINACs in AHPGIC, Cuttack.
- A new Brachy Therapy system to strengthen the capability of intracavitary radiotherapy service has been recently installed.
- Pathological department has been modernised with installation of new equipment and introduction of immuno-histochemistry studies. Biochemical tests and culture sensitivity added strength to the diagnostic services. Molecular studies have been initiated under NIDAN scheme on PPP mode, the cost which is borne by the State Government.
- An International service provider has been identified through a transparent method for providing comprehensive facility maintenance services (CFMS) for all services covered under NIRMAL++ in respect of AHPGIC, Cuttack.
- Acharya Harihar Post Graduate Institute of Cancer (AHPGIC), Cuttack is marching forward with its PG Courses, M.Ch. (Gynaecological Oncology), M.Ch. (Surgical Oncology), MD (Radiation Oncology), MD (Anaesthesiology), MD (Pathology), DMLT, DRTT and COTT courses to produce qualified human resources to serve the cancer patient of our country and abroad.
- Nine batches of state level training for doctors and paramedics staff on "colposcopy, biopsy and thermocoagulation for screening of cervical cancer", "screening of Breast cancer" and "screening of cervical cancer" were organised.
- On 2nd March 2024 the foundation stone laying ceremony of the Redevelopment project of AHPGIC was conducted, in a virtual mode by the honourable CM.
- Our faculty and students continue to win awards and laurels, at various national meets, making this institute proud of their achievements.
- We look forward to the commencement of our redevelopment project, which will establish this center as a premier center of cancer care, in the country.

I exhort all members of this institute to continue in this path of development, in quest of excellence.

Director Contact: 0671-2304264 E-mail: ahpgicdirector@gmail.com ahrccdirector@gmail.com

Dr. (Gr. Capt.) Deepak Rautray



REPORT OF THE DEAN AND PRINCIPAL

Our Institute has been approved by the NMC / MCI as the first Postgraduate Medical College of our State, without MBBS course, from the academic year 2017-18. To start with the Post-graduate students have been admitted in 2017 Super speciality Courses i.e Surgical Oncology and Gynaecological Oncology and three batches of M.Ch students have passed out in 2020, 2021 and 2022. The fourth batch of M.Ch students have taken admission in 2020.



I. Super Specialty Courses:

- (a) 2 seats each in Surgical Oncology and Gynaecological Oncology were permitted in the academic year 2017 and 2 students in each subject were admitted. The course was recognised by NMC on 17.09.2020.
- (b) Six batches of students have taken admission since 2017 to 2022.
- (c) Three batches have passed out successfully.
- (d) Three batches are taking their teaching and training program at present as per the syllabus approved by Utkal University.

II. Broad Specialty Courses:

- (a) This year we have been permitted to open 2 seats in MD Anaesthesiology and 2 students have taken admission (one student in All India Quota and one student in State Quota).
- (b) We have been permitted to open 04 seats in Pathology in Academic year 2023-24. Awaiting counselling and admission.
- (c) Ongoing PG course in MD Radiation Oncology is continuing 6 students have taken admission during the academic year 2021-2022 under the control of Dean & Principal, SCBMCH, Cuttack and pursing their study at AHPGIC, Cuttack.

III. Diploma in Medical Laboratory Technology (DMLT):

DMLT courses for 20 students was started during the academic year 2017-18 for a period of 2 years followed by internship of 3 months.

- 1st batch 2017-18: 19 students took admission and 18 have completed internship in March 2021.
- 2nd batch 2018-19: 19 students took admission. All passed out and completed internship.
- 3rd batch 2019-20: 19 students took admission. All passed out and completed internship.
- 4th batch 2020-21: 17 students took admission and are continuing their teaching program.
- 5th batch 2021-22: 20 students took admission.
- 6th batch 2022-23: 20 students have taken admission.

IV. Certified OT Technician (COTT) Course:

COTT course started in the academic year 2020-2021 for 5 students for a period of 1 year.

1st batch, 4 students took admission and passed out in 2021. 2nd batch, 5 students took admission. They passed out in March 2023. 3rd batch, 3 students have taken admission in March 2023.

V. DRTT course:

DRTT course opened for 10 students per year. 10 students have taken admission.

VI. M.Sc. in Medical Radiation Physics:

AHPGIC, Cuttack in collaboration with NISER, Khurda district, Odisha has started M.Sc. in Medical Radiation Physics, a 2 years course for 10 students. The 1st batch has taken admission in 2022-2023.

VII. Research Activities:

- Projects approved by IEC held on 07.08.2023. PG Thesis 14
- Research Project 10
- Sponsored Clinical Trial- 02
- Students from other institutions do their dissertation for 6 months.

Our requirements:

- 1. An Academic building for the office of the Dean & Principal, Class room (Lecture Theatre), Auditorium, Central Library, Reading Room, Central Research Laboratory, Examination Hall, etc.
- 2. To upgrade the 24 hours Emergency Service along with facility for Central Laboratory service including "AHPGIC Blood Centre".
- 3. To recruit staffs for the office of the Dean & Principal.
- 4. Proper Hostel for Resident Doctors.
- 5. Mess/ Canteen for faculty and students.
- 6. Examination Hall.

Prof. Padmalaya Devi,

Dean & Principal, AHPGIC, Cuttack

AHPGIC AT A GLANCE

ACADEMICS & RESEARCH

Acharya Harihar Post Graduate Institute of Cancer (AHPGIC), Cuttack is marching forward with its PG Courses, M.Ch. (Gynaecological Oncology), M.Ch. (Surgical Oncology), MD (Radiation Oncology), MD (Anaesthesiology & Pathology), DMLT, DRTT and COTT courses to produce qualified human resources to serve the cancer patient of our country and abroad. The Medical Physics course has been started at NISER, Khordha with our technical support from this year. A department of Pulmonary Medicine created. Clinical training for B.Sc. Nursing/Post Basic Nursing/M.Sc. Nursing students available.

Research is an integral segment of medical education and patient care. Institutional Ethics Committee (IEC-AHPGIC) of the centre conducts meetings at regular intervals for review and approval of new research work to be performed on recommendation of Institutional Review Board (IRB). Several Govt. and industry sponsored intra-mural and extra-mural research works are being conducted in the institution resulting in good amount of publications in premier journals of national and international repute.

Library Committee supervises the maintenance and development of AHPGIC central library and elibrary. Postgraduate committee monitors PG & M.Ch. education as well as inter departmental and inter institutional academic activities. Hostel Committee looks after the day to day affairs of both ladies and gents hostel for residential doctors.

Hospital Based Cancer Registry & Patterns of Care & Survival Studies in Cancer Cervix, Cancer Breast and Head & Neck Cancers (HBCR-POCSS) project under National Cancer Registry Programme is working in the centre. Similarly the centre is enrolled in National Cancer Grid network. The NCG was created to form a union of cancer centres in the country which could provide uniform and high standards of cancer care, follow uniform evidence based guidelines for management of patients, develop human resource adequately trained to fulfill the cancer healthcare needs of the entire nation and conduct a collaborative clinical research of high standard.

Tumor board and referral boards are conducted for discussion and decision of treatment protocols for patients consisting of specialists of each segment in regular interval.

AHPGIC undertakes trainings and courses for medical doctors, nurses, paramedical staff and students to build additional manpower in the field of oncology.

NIRAMAYA

The drug ware house is functioning for storing and management of Anticancer drugs for the whole state and NIRAMAYA is able to fulfill 100% demand for both general and anti cancer drugs.

Telemedicine

Telemedicine centre is a great help for cancer patients of different districts minimizing the long distance travel to the centre. This is also being utilized for tele-conferencing with premier institutes for academic discussions and meetings. This service became the best support for the patients during the lockdown due to Covid-19 pandemic outbreak. Now the e-sanjeevani application is being successfully implemented with the help of telemedicine infrastructure.

Community Activity

AHPGIC is actively engaged in the community service in the form of cancer education, consultation and early detection through camps and various media across the state. Social Workers-cum-counselors of different NGOs have been deployed for patient assistance.

Hospital Information Management System

O-eHMIS project of CDAC, NOIDA is under process of customization and testing for competition of Hospital information Management System at AHPGIC. Several modules are live and working successfully.

Infrastructure

A 6 storied structure over the existing LINAC completed, handed over & inaugurated. It provides necessary services like Radiodiagnosis, PETCT, ICU & IPD and the expansion of bed strength from 281 to 507 including a 20 bedded ICU.

CFMS

One single agency is working for Comprehensive Facility Management for all Services covered under NIRMAL++.

HOSPITAL SERVICES

PARTICULARS	2015-16	2016-17	2017-18	2018-19	2019-20	2020-21	2021-22	2022 -23	2023-24
OPD Services									
New Patients Registered in OPD:	18163	17534	18403	19532	20535	16101	18295	19566	21909
Follow-up Patients in OPD:	18298	38594	53522	61007	69599	61404	96195	117975	125354
Total OPD Registrations:	36461	56128	71925	80539	90134	77505	114490	137541	147263
Admission									
No. of New Admissions:	5769	6032	6647	7072	6519	4690	5959	6250	5948
No. of Readmissions:	17065	19061	18451	21256	20067	13623	17530	21568	20431
Total Admission:	22834	25093	25098	28328	26586	18313	23489	27818	26379
24hr. Emergency Services:	255	1371	3878	4720	4515	3990	7892	11530	11492
IPD									
In-patient census:	163557	150057	145036	161485	144603	74407	84135	103118	138990
Daily In-patient census:	447	411	397	442	396	204	231	283	381
Blood and Blood Component Census:	1754	8379	8358	11223	10585	6744	9996	10754	11230
No. of Discharge:	21535	21698	19316	20247	19381	20929	35037	38926	36833
Hospital Death:	502	512	536	639	607	489	669	787	987
Pathology Services									
Cytology (Slides Examined):	13860	14075	13511	14155	14736	9329	10902	14176	14385
Histology (Slides Examined):	16249	22461	27582	26466	42766	60848	54360	77793	75804
Hematology (Investigation):	63755	81349	105804	125465	156537	95595	183311	239899	236514
Biochemical (Investigation):	95555	115321	131979	192249	225337	186997	275598	455225	549926
IHC (Markers):	-	-	-	-	-	315	7479	13561	16857
Microbiology:	-	-	-	-	-	-	-	-	1117
Molecular Test:	-	-	-	-	-	-	-	-	1104
Total Pathological Investigations:	189419	233206	278876	358335	439376	353084	531650	800654	895707
Radiological Services									
Ultrasonogram:	2519	1078	1161	3640	3682	2131	5102	8375	9839
X - Ray:	-	2812	5008	7029	9130	5817	8147	8371	8194
Mammography:	-	-	-	600	1202	783	1060	1383	1554
CT-Scan:	-	-	1036	1300	979	448	15047	16314	12471
MRI:	-	-	-	-	-	-	5304	6353	5101
PET CT Scan:	-	-	-	-	-	-	-	2078	4872
Total Radiological Investigations:	2519	3890	7205	12569	14993	9179	34720	42874	42031

PARTICULARS	2015-16	2016-17	2017-18	2018-19	2019-20	2020-21	2021-22	2022 -23	2023-24
Surgical services									
Biopsy:	1568	1681	1969	2374	2833	2577	3233	3439	3473
Endoscopy:	-	-	-	-	-	449	730	825	1880
Colonoscopy:	-	-	-	-	-	-	-	91	685
Minor OT Procedures:	483	793	921	959	1188	521	614	759	817
Major OT Procedures:	1188	1596	1810	2118	2147	1363	1815	2116	2097
Total OT Procedures:	1671	2389	2731	3077	3335	1884	2429	2875	2914
Post Surgical ICU:	651	1663	1892	2299	2260	1546	1851	2177	2405
Medical ICU:	-	-	-	-	-	-	-	-	486
Pain & Palliative Care:	3013	6115	10793	16528	5172	3417	4464	6889	7646
Physiotherapy:	-	-	-	-	1310	743	589	996	1186
Chemotherapy Cycles:	6996	10042	10275	34546	35842	21054	30809	33905	31230
Radiotherapy Treatment									
Planning in Telecobalt:	2850	2085	2367	2231	2043	1343	1922	1750	829
Fractions Delivered in Brachytherapy:	1321	1143	1129	1566	1354	899	1181	1605	1162
Treatment in LINAC:	125	1160	1322	1231	1518	1168	1485	1873	1848
Total Radiotherapy treatments:	4296	4388	4818	5028	4915	3410	4588	5228	3839
Counseling by NCD Counselor:	4514	5156	4563	4349	4766	2633	3681	4929	2316

DISTRICT WISE OPD & IPD PATIENTS 2023-24

			OPD				IPD	
District	Old	New	Total	Percentage (%)	Old	New	Total	Percentage (%)
Angul	2625	502	3127	2.12	386	152	538	2.04
Balangir	1868	334	2202	1.50	281	109	390	1.48
Balasore	8530	1455	9985	6.78	1191	377	1568	5.94
Bargarh	1707	306	2013	1.37	222	78	300	1.14
Boudh	7504	1191	8695	5.90	1132	332	1464	5.55
Bhadrak	719	106	825	0.56	153	38	191	0.72
Cuttack	20409	4000	24409	16.58	3936	887	4823	18.28
Deogarh	357	87	444	0.30	63	27	90	0.34
Dhenkanal	4645	801	5446	3.70	658	190	848	3.21
Gajapati	387	76	463	0.31	33	22	55	0.21
Ganjam	4976	884	5860	3.98	748	281	1029	3.90
Jagatsinghpur	8560	1358	9918	6.73	1628	358	1986	7.53
Jajpur	11261	1691	12952	8.80	1688	438	2126	8.06
Jharsuguda	522	130	652	0.44	58	34	92	0.35
Kalahandi	2010	337	2347	1.59	305	103	408	1.55
Kandhamal	888	139	1027	0.70	118	39	157	0.60
Kendrapara	9302	1465	10767	7.31	1734	391	2125	8.06
Keonjhar	4815	855	5670	3.85	661	236	897	3.40
Khordha	5781	1123	6904	4.69	1099	266	1365	5.17
Koraput	946	172	1118	0.76	115	48	163	0.62
Malkangiri	297	68	365	0.25	35	28	63	0.24
Mayurbhanj	5519	1023	6542	4.44	749	314	1063	4.03
Nabarangpur	703	131	834	0.57	94	42	136	0.52
Nayagarh	2547	465	3012	2.05	351	121	472	1.79
Nuapada	343	68	411	0.28	56	16	72	0.27
Puri	6500	1035	7535	5.12	962	293	1255	4.76
Rayagada	650	124	774	0.53	77	42	119	0.45
Sambalpur	1179	247	1426	0.97	223	84	307	1.16
Subarnapur	664	147	811	0.55	115	48	163	0.62
Sundargarh	2964	514	3478	2.36	455	180	635	2.41
OTHER State	6176	1075	7251	4.92	1105	374	1479	5.61
Total	125354	21909	147263	100.00	20431	5948	26379	100.00

DISTRICT WISE OPD AND IPD NEW PATIENTS 2023-24

District			OPD N	IEW			IPD NEW				
District	Male	Female	Trans	Total	Percentage (%)	Male	Female	Trans	Total	Percentage (%)	
Angul	237	265	0	502	2.29	66	86	0	152	2.56	
Balangir	163	171	0	334	1.52	50	59	0	109	1.83	
Balasoare	658	797	0	1455	6.64	141	236	0	377	6.34	
Bargarh	163	143	0	306	1.40	42	36	0	78	1.31	
Boudh	569	622	0	1191	5.44	140	192	0	332	5.58	
Bhadrak	49	57	0	106	0.48	15	23	0	38	0.64	
Cuttack	1929	2071	0	4000	18.26	430	457	0	887	14.91	
Deogarh	41	46	0	87	0.40	10	17	0	27	0.45	
Dhenkanal	383	418	0	801	3.66	82	108	0	190	3.19	
Gajapati	48	28	0	76	0.35	14	8	0	22	0.37	
Ganjam	474	410	0	884	4.03	156	125	0	281	4.72	
Jagatsinghapur	653	705	0	1358	6.20	152	206	0	358	6.02	
Jajpur	813	877	1	1691	7.72	185	252	1	438	7.36	
Jharsuguda	67	63	0	130	0.59	13	21	0	34	0.57	
Kalahandi	161	176	0	337	1.54	41	62	0	103	1.73	
Kandhamal	73	66	0	139	0.63	17	22	0	39	0.66	
Kendrapara	686	779	0	1465	6.69	169	222	0	391	6.57	
Keonjhar	379	476	0	855	3.90	92	144	0	236	3.97	
Khordha	559	564	0	1123	5.13	118	148	0	266	4.47	
Koraput	98	74	0	172	0.79	21	27	0	48	0.81	
Malkangiri	29	39	0	68	0.31	13	15	0	28	0.47	
Mayurbhanj	444	579	0	1023	4.67	128	186	0	314	5.28	
Nabarangpur	71	60	0	131	0.60	15	27	0	42	0.71	
Nayagarh	220	245	0	465	2.12	49	72	0	121	2.03	
Nuapada	41	27	0	68	0.31	8	8	0	16	0.27	
Puri	497	538	0	1035	4.72	125	168	0	293	4.93	
Rayagada	64	60	0	124	0.57	21	21	0	42	0.71	
Sambalpur	123	124	0	247	1.13	44	40	0	84	1.41	
Subarnapur	73	74	0	147	0.67	19	29	0	48	0.81	
Sundargarh	251	263	0	514	2.35	77	103	0	180	3.03	
OTHER STATE	527	548	0	1075	4.91	181	193	0	374	6.29	
Total	10543	11365	1	21909	100.00	2634	3313	1	5948	100.00	

	OPD NEW						IPD NEW				
Age	Male	Female	Trans	Total	Percentage (%)	Male	Female	Trans	Total	Percentage (%)	
0 -14	188	188	0	376	1.72	52	42	0	94	1.58	
15 -24	442	566	0	1008	4.60	58	82	0	140	2.35	
25-34	964	1200	2	2166	9.89	154	247	0	401	6.74	
35-44	1623	2111	0	3734	17.04	395	609	1	1005	16.90	
45-54	2151	2909	0	5060	23.10	581	997	0	1578	26.53	
55-64	2542	2458	0	5000	22.82	716	847	0	1563	26.28	
65-74	1822	1391	0	3213	14.67	504	390	0	894	15.03	
75+	811	541	0	1352	6.17	174	99	0	273	4.59	
Total	10543	11364	2	21909	100.00	2634	3313	1	5948	100.00	

AGE DISTRIBUTION OF OPD & IPD NEW PATIENTS 2023-24

	CANCER SCREENING & AWARENESS CAMP						
DATE	DISTRICT	ONCOLOGISTS					
07.05.2023	Ishaneswar Basti, Niladri Vihar, Bhubaneswar	Dr. Tusar Mohapatra Dr. Alakh Kumar Bose					
10.09.2023	Nagaonhat High School Campus, Jagatsinghpur	Dr. Smrutisudha Pattanaik Dr. Indrani Swain Dr. Smita Priyadarshini					
26.11.2023	Aurobinda Purnanga Sikshya Kendra, Sareikula Campus, Jagatsinghpur	Dr. Ashok Tiadi Dr. Samir Kumar Mohanta Dr. Puspa Manjari Nayak					
23.12.2023	Durgadaspur, Pipili, Puri	Dr. Mohanlal Khadia Dr. Nihar Ranjan Rout Dr. Abhishek Sarangi					
10.01.2024	Commissionerate Police, Bhubaneswar	Prof. P. Devi Prof. B. L. Nayak Dr. Prasant Kumar Parida					
21.01.2024	Marwari Club, Manik Ghosh Bazaar, Cuttack	Prof. B. L. Nayak Dr. Ranjita Pattnaik Dr. Anwesa Pal					
15.02.2024 22.02.2024 29.02.2024	Aditya Birla Fashion Ltd., Bhubaneswar	Dr. Nihar Ranjan Rout Dr. Smrutisudha Pattanaik Dr. Anwesa Pal					
24.02.2024	Charampa, Bhadrak	Prof. B. L. Nayak Dr. Subrat Kumar Samantara Dr. Jyoti Ranjan Swain Dr. Arunashish Mallick Dr. Anwesa Pal					
23.02.2024	ESI Hospital, Bhubaneswar	Prof. B. L. Nayak					
03.03.2024	Erasama, Jagatsinghpur	Dr. Tusar Mohapatra					

[11]

DEPARTMENTAL ACTIVITY

ANESTHESIOLOGY

This Department caters to the need of the departments conducting surgical procedures in the form of preoperative, intraoperative, postoperative anesthesia, respiratory and recovery room care. The department also provides services to:

- a. the Radiation Oncology department for treatment of pediatric and uncooperative patients
- b. the Medical Oncology department during intrathecal administration of chemotherapeutic agents
- c. SCBMCH for teaching & training to post graduates in Anesthesiology.

Professor & Head

Dr. Sumita Mohanty, MD

Professor

Dr. Rekha Das, MD

Associate Professor

Dr. Rajat Kumar Das, MD Dr. Pragyananda Das, MD

Assistant Professor

- Dr. Janki Janka, MD Dr. Sunita Mishra, MD Dr. Aratiprava Sahoo, MD Dr. Shyam Surat Sahoo, MD Dr. Kanhu Charan Patro, MD Dr. Ch. Satyaranjan Samal, MD
- Dr. Dipti Swain, MD
- Dr. Satyajit Kumar Sahoo, MD

Senior Resident

- Dr. Manisha Gouda, MD
- Dr. Deebyendu Sahu, MD
- Dr. Parsuram Majhi, MD
- Dr. Susen Kumar Patro, MD

Details of Work Done	Number
Pre-Anesthetic Checkup	3440
Regional Anesthesia	808
General Anesthesia	1185
Miscellaneous (IT Chemotherapy	285
guide, RT insertion, vascular	
access, sedation for Radiotherapy	
and bed side resuscitation)	
Post Surgical ICU	2405
Medical ICU	486
Daycare (Anesthesia in	105
OT/Outside OT)	
Emergency Case	78

PALLIATIVE MEDICINE

This unit provides prompt pain relief and palliative care through different modalities of services & immediate management of pain to patients at any stage of the disease (mostly terminally ill) with an intention for an improved quality of life. The services provided here have managed to garner recognition throughout different region which is reflected through the influx of patients from various government and private medical colleges & hospitals of eastern India.

IAPC certification courses are being conducted in 2 sessions in a year for all doctors, nurses, volunteers and social workers at the centre.

Our centre, being the State Nodal Centre for Palliative Care, coordinates with the 30 satellite centres established at district headquarter hospitals of the state, to offer Palliative treatment. There is a plan to strengthen this department by creating separate faculty post, thereby opening PG course in Palliative Medicine.

MOU with Bagchi-Karunashraya has been signed for home based palliative care free of cost in the state.

Unit In-Charge

Dr. Sumita Mohanty, Professor, Anesthesiology

Junior Resident

Four Junior Doctors on contractual basis

Details of work done	Number
OPD & IPD	7646
Ryles tube insertion	101
Peritoneal tapping	258
Wound Care	1778
Colostomy Care &	
Education	452
Morphine Tabs Dispensed	298110
Physiotherapy	1186

GYNAECOLOGICAL ONCOLOGY

Gynecological Oncology deals with female cancer patients for prevention, palliation, early diagnosis and prompt adequate treatment. Departmental library has more than 100 books and periodicals for education and research purpose. A state level training on Pap Smear screening was conducted by the Department in collaboration with Department of Pathology for O&G Specialists of different districts. State level project on HPV selfcollection and treatment of screened positive cases are being done by the department. Department organizes the Cervical cancer eradication day on 11th March every year.

The main activities of this department are:

- Diagnosis and treatment of female genital tract malignancies
- Diagnosis of premalignant lesions and its proper treatment
- Routine screening of female population for early diagnosis of cancer cervix amongst the patients attending the outdoor of the centre
- Assisting in Mobile Cancer Detection Camps for screening of patients
- Teaching and training of M.Ch. students
- Training of Post-graduate students, inservice doctors and Para-medical workers
- Training in Gynecologic Oncology of post- PG faculties
- o Undertaking research projects as priority

Professor & Head

Dr. Bhagyalaxmi Nayak, MD, FICOG, Ph.D.

Professor

Dr. Jita Parija, MD, FICOG

Associate Professor

Dr. Janmejaya Mohapatra, MD, FICOG Dr. Manoranjan Mohapatra, MD, FICOG

Assistant Professor

Dr. Ashok Ku. Padhy, MD, FIGO

Senior Resident

- Dr. L. Kavin Nilavu, M.Ch.
- Dr. Rajesh Mohanty, MS
- Dr. Gouri Shankar Dash, MS

Deployed

Dr. Smrutisudha Pattnaik, MD (LTRMO)

M.Ch.

Dr. Tusar Mohapatra, MS Dr. Arunashis Mallick, MS Dr. Ranjita Patnaik, MS Dr. Nihar Ranjan Rout, MS Dr. Anwesa Pal, MS Dr. Anirban Talukdar, MS

Details of Work Done	Number	•	
OPD	New	Total	
		up	
Ca Cervix	1151	1770	2921
Ca Ovary	1183	1826	3009
Ca	278	389	667
Endometrium			
Ca Vulva	49	57	106
GTN	54	69	123
Ca Vagina	51	60	111
GIT			177
Ca Breast			336
Benign	1675		
Other	296		
Inappropriate H	63		
Total OPD			9484
Admission			819
Cytology			1528
Biopsy			785
Colposcopy			166
Major	Cervix		65
Surgeries	Ovary		233
	Endome	trium	66
	Vulva		15
	Lap	53	
	GTN	3	
	Preinvas	90	
	Total	530	
Minor Surgerie			107
Total Surgical	Procedure	es	637

HEAD & NECK ONCOLOGY

Oral cancer is one of the 10 most common cancers of the world and the commonest in India. There is excellent from evidence many sources that approximately 90% of these cancers are due to tobacco abuse in any form and poor oral & dental hygiene. Almost 70% - 80% of the cases reported have advanced stage of cancer which is practically in Stage-III & IV. Cancers of the Thyroid gland, parotid gland and minor salivary glands are also frequently reported in this Dept. The incidence of pre-malignant lesions like leukoplakia and sub-mucous fibrosis has increased considerably. Cosmetic value being a vital factor, various reconstructive procedures is being performed by this department. The postgraduate students, Paramedical staffs and exservice doctors are imparted regular training programs keeping in view the early detection,

prevention and treatment of Head & Neck cancers as the main theme.

Professor & Head

Dr. Pramod Ch. Pathy, MS

Associate Professor

Dr. Asutosh Hota, MS

Senior Resident

Dr. Smruti Ranjan Samal, MS Dr.Asutosh Dash, MS

Deployed

Dr. Siddharth Panditray, MS (LTRMO) Dr. Krishna Gopal Birmiwal, MDS (Dental Surgeon)

Details of V	Number		
OPD	New	Follow up	Total
	3142	9274	12416
Admission	New	Readmission	Total
	542	91	633
Biopsy			1329
Laryngeal E	Indoscopy		181
Major Surge	ery		440
Minor Surge	310		
Total Surgio	res	750	

MEDICAL ONCOLOGY

Medical Oncology department has an important role in the management of cancer cases. The main function of this division is to provide treatment care for the patients suffering from wide range of malignant neoplasms for hematological malignancies. especially lvmphoma and solid neoplasms bv chemotherapy as primary mode, concurrent mode (CT/RT), neo-adjuvant before RT/Surgery or adjuvant mode following RT/ Surgery. The faculties of Medical Oncology teach & guide the Radio Therapy PG students on Chemotherapy.

The doctors and Paramedics of different districts are trained on Daycare Chemotherapy in regular interval under Dept. of Medical Oncology who renders service to follow up cancer patients in all DHHs of Odisha.

Department of Medical Oncology has a Pediatric Oncology Wing for pediatric patients coming to the centre. The ten bedded Sovan Bhuyan Memorial Day Care Unit is serving under the department for the patients receiving chemotherapy on day care basis.

Professor & Head

Dr. Diptirani Samanta, MD

Associate Professor

Dr. Prasanta Kumar Parida, MD, DM

Assistant Professor

Dr. Lal Mohan Soy, MD

Deployed

- Dr. Surya Narayan Mishra, MD (Addl. Director)
- Dr. Biswajit Kar, MD (Sr. Medical Officer)
- Dr. Abanikanta Nanda, MD (Medical Officer)
- Dr. Puspamanjari Nayak, MD (Medical Officer)

Details of V	Number		
OPD	New	Follow up	Total
	5701	8204	13905
Admission	Total		
	1601	10466	12067
Chemothera	apy in Day	Care Unit	7136
Chemothera	8797		
Total Chem	otherapy C	ycles	15933

MEDICAL PHYSICS

The Department of Medical Physics ensures implementation of the provisions of the Radiation Protection Rules (RPR)-2004 enforced by the Atomic Energy Regulatory Board (AERB), Government of India with the following responsibilities:

- Evaluation and optimization of Radiation treatment planning for cancer patients undergoing radiation therapy
- Performing radiation dosimetry, periodic calibrations, quality assurance (QA) testing traceable to national standards laboratory and maintenance of all the radiotherapeutic and radiodiagnostic equipments / machines
- Observing radiation safety for the radiation workers,staff members, patients and public in the Departments of Radiation Oncology, Radiodiagnosis, Nuclear Medicine and MedicalPhysics
- Participating in various research and developmental activities of the centre
- Facility design and Planning for commissioning of new radiation installations and decommissioning of old installations in accordance with the requirements of the installation that meets the regulatory stipulations of radiation protection and safety

- Preparations of specifications for treatment and dosimetric equipments
- Measurement, analysis and tabulation of beam data for clinical use
- Acceptance testing, commissioning and quality assurance (including calibration) of radiation facilities
- Development of Q A protocols and \circ procedures radiation in therapy regarding delivery of radiation treatment, radiation safety and control and regulatory supervision of radiation therapy equipment servicing and maintenance of records
- Teaching Radiation Physics to the PG students for MD (Radiation Oncology) degree and the DMRT (Dip. in Medical Radiation Technology) students of SCB Medical College, Cuttack
- Internship for M.Sc. Medical Physics students

Professor & Head

Dr. Pradeep Kumar Hota, Ph.D., Dip.RP

Assistant Professor

Sri Rajendra Meher (RSO), M.Phil,Dip.RP Sri Himansu Sekhar Bhuyan, M.Sc.,Dip.RP Sri Prasanta Ku. Moharana, M.Sc., Dip. RP Ms. Itishree Priyadarshini, M.Sc., Dip

Details of work done		Number
Bhabhatron		829
Theratron		0
Teletherapy		829
Synergy	CRT	1
	3DCRT	36
	IMRT	78
	VMRT	655
	ELECRON	10
	TOTAL	780
Versa HD	3DCRT	4
	IMRT	4
	VMRT	244
	TOTAL	252
Compact	CRT	2
	3DCRT	814
	TOTAL	816
Megavoltage	Therapy	1848
GMPlus	Single	288
	Channel	
	Triple	436
	Channel	
Bravos		438
HDR Brachyth	nerapy	1162

PATHOLOGY

The Department of Pathology acts as the gateway to the cancer centre. Its role on the diagnosis of cancer, subjects the patients to various treatment modalities and follow-up. It has several sections like Histopathology, IHC, Hematology, Clinical Pathology, Cvtology. Biochemical Pathology and Microbiology. Besides the hospital laboratory services its staff participate in various Cancer Detection Camps. This department is facilitated with the studies of Cytology, Histology, Biochemical, Hematology, Clinical pathology, Microbiology, Bone marrow basing on Standard treatment protocols. Twenty students take admission every year for DMLT course. Life Science and Biotechnology Students of different Universities are being trained in the department as project fellows.

Professor & Head

Dr. Sagarika Samantaray, MD (Path.)

Associate Professor

Dr. Sasmita Panda, MD (Path.) Dr. Kusumbati Besra, MD (Path.)

Assistant Professor

- Dr. Mamita Nayak, MD (Path.)
- Dr. Krushna Chandra Pani, MD (Path.)
- Dr. Snigdha Rani Nahak, MD (Path.)
- Dr. Biswajit Pradhan, MD (Biochemistry)
- Dr. Snigdharani Choudhury, MD (Microbiology)

Blood Bank Officer

Dr. Barsha Baisakhi Panda, MD (Transfus.Med)

Senior Resident

- Dr. Pallavi Priyadarshini, MD
- Dr. Swetambari Acharya, MD
- Dr. Swayamprava Sasmal, MD

Details of work done		Number
Cytology	Cases	5304
	Slides	14385
Histology	Cases	10292
	Slides	75804
Hematology	Cases	56540
	Investigations	236514
Biochemistry	Cases	62790
	Investigations	549926
Immuno Histo	Cases	3679
Chemistry	Markers	16857
Bone marrow	Cases	232
	Slides	2320
Microbiology		1117
Molecular Test		1104

RADIODIAGNOSIS

The department has been functioning since the inception of this institute. The patient services are carried out through radiological and ultrasound imaging. The Mammography machine has been installed in August 2018 for early detection of Breast Cancer.Post Graduate students of AHPGIC are being trained on Radiology for cancer patients by faculties of the department.

Associate Professor & Head

Dr. Suvendu Ku. Mohapatra, MD(Radiodiagnosis)

Assistant Professor

Dr. Anshuman Tripathy, MD (Radiodiagnosis) Dr. T. Kishan Subudhi, MD (Nuclear medicine)

Senior Resident

Dr. Debashisha Tripathy, MD

Details of Work Done	Number
Ultrasonogram	9839
X-Ray	8194
Mammography	1554
Guided Procedure	1055
CT-Review	210
CT Scan (PPP)	12471
MRI (PPP)	5101
PET CT Scan (PPP)	4872

RADIATION ONCOLOGY

This department treats about 200 patients daily using telecobalt therapy and HDR brachytherapy. About 65% of all cancer patients attending this institute avail radiation therapy during their course of treatment. External Beam therapy is delivered by one telecobalt units (Theratron-780C) from 8:00 AM to late night in three shifts on all working days. Multiple-fields, wedge, block and tangential fields at 80cm SSD are practiced as required. Now the department is well equipped with Linear Accelerator and CT Simulator. More than thousand patients were treated successfully with most sophisticated treatment modalities like VMAT and IMRT. PG studies in radiotherapy leading to MD (RT) is available in this institute since 1973. Six PG students take admission every year for their MD degree. Post graduate seminars are organized twice a month.

Professor & Head

Dr. Niharika Panda, MD

Professor

Dr. Surendra Nath Senapati, MD

Associate Professor

Dr. Sanjukta Padhi, MD Dr. Lucy Pattanayak, MD

Assistant Professor

- Dr. Tapan Kumar Sahoo, MD
- Dr. Durga Prasad Sahoo, MD
- Dr. Sailendra Narayan Parida, MD
- Dr. Sulagna Mohanty, MD

Senior Resident

- Dr. Sugyan Nandan Mohanty, MD
- Dr. Tapas Kumar Dash, MD
- Dr. Abhipsha Dash, MD
- Dr. Suchitra Samal, MD
- Dr. Rahul Pradip Patil, MD
- Dr. Ashish Neelamadhab,MD
- Dr. Sarthak Rout, MD
- Dr. Abhisekh Kumar Sarangi,MD
- Dr. Manas Ranjan Senapati, MD

Details of Work Done	Number		
OPD	New	Follow up	Total
	2474	40889	43363
Admission	New	Follow up	Total
	1927	9160	11087
Chemotherapy in	Day Care L	Jnit	7274
Chemotherapy in wards & cabins 802			8023
Total Chemothera	py Cycles		15297
RT Planning-LA	CT SIM	LA-1	LA-II
	2605	816	780
Brachytherapy (Fractions	GMPlus	Bravos	Total
delivered)	724	438	1162
RT Planning- EBRT	B- II	T- 780C	Total
	829	0	829
Academic	PG Classes, PG Seminars& Case Presentations		

SURGICAL ONCOLOGY

Surgical oncology is one of the important departments of the cancer centre. Usually all the new patients coming to the center are first seen in the Surgical Oncology OPD and after getting the tissue or cytological diagnosis and evaluation for operability both clinically and radiologically, those patients are taken for surgical admission and operations. Inoperable cases detected either clinically or radiologically are referred for other modality of treatments like chemotherapy and or radiotherapy.

Modified radical mastectomy, Breast conservation surgeries. radical aastric resections. Abdomino Perineal Resection of rectal cancers are few of those surgeries being done routinely. Radical as well as conservative surgeries for cancer penis are also done frequently. Many a times palliative and bypass surgeries are being done to alleviate pain and agony, Oesophago- gastrectomy, Whipples procedures are been done less frequently. Wide local excision of soft tissue cancers are also being done in routine basis along with reconstructive procedures.

Post-graduate students from the department of Surgery, SCB Medical College, Cuttack are undertaking training on rotation. Surgeons from peripheral health services are also undergoing re- orientation training in surgical technique on rotation basis. The departmental seminar is being conducted regularly. The faculties have also delivered many guest lecturers, presented papers in conferences and taken part in various symposia and workshops. Faculties regularly take part in early cancer detection and educational programs joining the cancer control camps and various awareness programs. M.Ch. in Surgical Oncology is continuing from 2017.

Professor & Head

Dr. Swodeep Mohanty, MS

Professor

Dr. Kunal Goutam, MS

Associate Professor

Dr. Subrat Kumar Samantra, MS Dr. Bharat Bhusan Satpathy, MS

Assistant Professor

Dr. Resham Chandra Majhi, MS

Dr. Jyoti Ranjan Swain, MS

Deployed Oncologist

Dr. Jeevan Jyoti Mishra, M.Ch. (Urology) Dr. Mohanlal Khadia. MS(LTRMO)

Senior Resident

Dr. Sanat Kumar Patra, MS

M.Ch.

- Dr. Nitya Nutan Misra, MS
- Dr. Tushar Kanta Sahoo, MS
- Dr. Harihar Sudhan G, MS
- Dr. Prasanjit Pattanayak, MS
- Dr. Ashish Kumar Mishra, MS
- Dr. Binaya Kumar Nanda, MS

Details of Work Done			Number
OPD	New	Follow	Total
		Up	
	7397	10840	18237
Admission	New	Follow	Total
		Up	
	1279	479	1758
Endoscopy			482
Colonoscopy			223
Biopsy	Punch		281
	Core Nee	edle	617
	Total		898
Surgical	Minor		400
Procedures	Major		1163
	Emerger	ю	54
	Total		1617

GASTROENTEROLOGY

The endoscopy unit of this institute is functioning after arrival of endoscopy system 2020. but the Gastroenterology since department started function after recruitment of first full time DM gastroenterologist, Dr Gautam Nath, in 2023 as Assistant Professor. Currently more than 300 endoscopy cases were taking place in the department each month including upper GI, Lower GI, ERCP. Various GI interventions for malignancy patients were also performed including guided Ryles', tube insertion, dilatation of post operative strictures, metallic stenting

The surgical oncology residents are taking up cases with the supervision of departmental faculty. Apart from interventions, gastroenterology OPD services are also provided to patients on weekly basis.

Head of the Department (In-charge)

Dr. Kunal Goutam, MS Professor, Surgical Oncology

Assistant Professor

Dr. Goutam Nath, DM (Gastroenterology)

Details of Work Done	Number
OPD	175
Endoscopy	1217
Colonoscopy	462
Biopsy	461

DENTISTRY

Oral cancer is one of the common cancers in our country, which is attributed mainly to different forms of tobacco consumption, poor oral and dental hygiene. The dental department serves the patients by way of diagnosis, oral health education, dental consultation and treatment.

Asst. Dental Surgeon

Dr. Namrata Panda, BDS

Details of Work Done	Num ber
OPD (New & Follow up)	1726
Referred Head & Neck Cancer Cases	717
Complete dental evaluation & Mngmt.	80
Dental Procedures	172
Pre Cancerous Management	232
Oral inflammation/Ulceration Mngmt.	163
Misc.	128

EMERGENCY SERVICES

It is the most sensitive and challenging clinical zone in the tertiary care centre which receives patients from all over the state, both old and new cases for immediate management.

Unit In-Charge

Dr. Subrat Kumar Samantara, Assoc. Prof., Surgical Oncology

Dr. Sailendra Narayan Parida, Asst. Prof., Rad. Onco.

Junior Residents

Four Junior Doctors on contractual basis

Details of work done	Year	Number
Consultation &	2023 - 24	11492
Admission	2022 - 23	11530
	2021 - 22	7892
	2020 - 21	3990
	2019 - 20	4515

ACADEMIC ACTIVITIES

INSTITUTIONAL ETHICS COMMITTEE, AHPGIC

(Regd. No. ECR/297/Inst/OR/2013 under Drugs and Cosmetics Rule 1945 and NECRBHR of Department of Health Research, Govt. of India)

SI. No.	Name of Member	Qualification	Role in IEC
1	Dr. Asoka Kumar Das	Ph.D. (Physics)	Chairman
2	Dr. Manoranjan Mahapatra	M.D.,(Gynecology)	Member Secretary
3	Prof. Kailash Chandra Mohapatra	M.S. (Surgery)	Clinician
4	Dr. Sanghamitra Pati	M.D., M.PH.	Clinician
5	Dr. Kaushik Mishra	M.D. (SPM)	Clinician
6	Dr. Kali Prasad Pattnaik	M.D. (Pharmacology)	Basic Medical Scientist
7	Mrs. Mrinalini Padhi	M.A., LL.B.	Lay Person
8	Sri Manoj Kumar Mishra	LL.B.	Legal Expert
9	Dr. Narmada Kumari Parida	Ph.D. (Philosophy)	Social Scientist

APPROVED PROPOSALS

SI. No.	Study Title	Principal Investigator	Date of Approval
1.	Feasibility of sentinel node biopsy in early stage ovarian cancer: A prospective study	Dr. Nihar Ranjan Rout, M.Ch., Guide: Dr. Bhagyalaxmi Nayak, Professor, Department of Gynaecological Oncology	07.08.2023
2.	Surgico-oncological outcome of type II radical oophorectomy for locally advanced carcinoma ovary infiltrating sigmoid colon: A prospective observational study	Dr. Ranjita Patnaik, M.Ch., Guide: Dr. Jita Parija, Professor, Department of Gynaecological Oncology	07.08.2023
3.	An observational prospective study on postoperative wound complication of patient undergoing surgery after preoperative radiotherapy for extremity soft tissue sarcoma	Dr. Prasanjit Pattanayak, M.Ch., Guide: Dr. Kunal Goutam, Assoc. Professor, Department of Surgical Oncology	07.08.2023
4.	Incidence clinicopathological and radiological characteristics affecting para aortic lymphnode metastasis in pancreaticobiliary malignancy: A prospective study	Dr. Hariharaasudhan, M.Ch., Guide: Dr. Swodeep Mohanty, Professor, Department of Surgical Oncology	07.08.2023
5.	Randomised control trial comparing ultrasonic nebulization lignocaine and USG guided upper airway blocks for awake fiberoptic intubation in head and neck cancer surgery	Dr. Nishu Kumari, PG, Guide: Dr. Rekha Das, Professor, Department of Anesthesiology	07.08.2023
6.	Comparison of analgesic efficacy of ultrasound guided erector spinae plane block vs ultrasound guided serratus anterior plane block, in modified radical mastectomy (MRM): A prospective randomised control study	Dr. Manasi Sahu, PG, Guide: Dr. Sumita Mohanty, Professor, Department of Anesthesiology	07.08.2023
7.	A study on evaluation of target volume delineation with the use of CT, MRI and PET- CT scan in nasopharyngeal carcinoma treated with radiotherapy with or without chemotherapy	Dr. Nirlipta Mohanty, PG, Guide: Dr. Surendra Nath Senapati, Professor, Department of Radiation Oncology	07.08.2023

SI. No.	Study Title	Principal Investigator	Date of Approval
8.	A dosimetric analysis of parameters derived from whole organ and wall contouring of bladder and rectum in patients of carcinoma cervix treated with 3D image based intra cavitary brachytherapy	Dr. Sushree Monalisa Sahoo, PG, Guide: Dr. Sanjukta Padhi, Professor, Department of Radiation Oncology	07.08.2023
9.	A randomised controlled trial on hypofractionated whole breast radiotherapy with sequential boost vs. concomitant boost after breast conservation surgery in early breast cancer patients	Dr. Debashree Behera, PG, Guide: Dr. Niharika Panda, Professor, Department of Radiation Oncology	07.08.2023
10.	A prospective study on response evaluation in patients of locally advanced carcinoma cervix treated with concurrent chemoradiation correlating with HPV status	Dr. Ananya Mishra, PG, Guide: Dr. Lucy Pattanayak, Assoc. Professor, Department of Radiation Oncology	07.08.2023
11.	Comparative observational study on neoadjuvant chemotherapy followed by concurrent chemoradiation with concurrent chemoradiation alone in locally advanced carcinoma of laryngopharynx	Dr. Saroj Kumar Bindhani, PG, Guide: Dr. Niharika Panda, Professor, Department of Radiation Oncology	07.08.2023
12.	A study on 'Radiation Therapy Oncology Group (RTOG)' and 'European Organization for Research and Treatment of Cancer (EORTC)' based target volume delineation and its therapeutic outcome in patients of high grade glioma	Dr. Akshay Kewlani, PG, Guide: Dr. Surendra Nath Senapati, Professor, Department of Radiation Oncology	07.08.2023
13.	Efficacy of diffusion-weighted MRI in tumor & nodal staging of primary penile carcinoma: A prospective study	Dr. Arijit Saha, M.Ch., Dept. of Urology and Renal Transplant, SCBMCH, Co-Guide: Dr. Subrat Ku. Samantara, Dept. Of Surgical Oncology	07.08.2023
14.	Prevalence of lung metastasis in GTN and its impact on disease course, response to treatment & recurrence	Dr. Ekta Priyadarshini Sahoo, PG, Dept. of Obstetrics and Gynecology, SCBMCH, Co-Guide: Dr. Ashok Ku. Padhy, Dept. Of Gynaecological Oncology	07.08.2023
15.	Evaluation of para aortic lymphnode involvement and its correlation with different pelvic factors in carcinoma of cervix assessed by PET CT	Dr. Sulagna Mohanty, Asst. Professor, Department of Radiation Oncology	07.08.2023
16.	A prospective randomised controlled trial on evaluating adjuvant treatment protocols in post op carcinoma gall bladder : A single institutional study	Dr. Sulagna Mohanty, Asst. Professor, Department of Radiation Oncology	07.08.2023
17.	A prospective study on treatment outcome of non metastatic locally advanced carcinoma gall bladder: A single institutional study	Dr. Sulagna Mohanty, Asst. Professor, Department of Radiation Oncology	07.08.2023
18.	A prospective observational study on demographic and clinicopathological profile of carcinoma gall bladder: A tertiary cancer centre experience	Dr. Sulagna Mohanty, Asst. Professor, Department of Radiation Oncology	07.08.2023

SI. No.	Study Title	Principal Investigator	Date of Approval
19.	Anatomical metrics predicting heart dose from left chest wall irradiation of breast cancer patients: A retrospective dosimetric analysis	Dr. Durga Prasad Sahoo, Asst. Professor, Department of Radiation Oncology	07.08.2023
20.	Role of MRI in predicting response following neoadjuvant therapy in locally advanced carcinoma rectum: A prospective observational study	Dr. Smita Priyadarshine, PG, Co- PI: Dr. Surendra Nath Senapati. Professor, Department of Radiation Oncology	07.08.2023
21.	The role of pretreatment platelet lymphocyte ratio along with neutrophil lymphocyte ratio as a predictive marker for locally advanced carcinoma cervix: A prospective observational study	Dr Smita Priyadarshine, PG, Co-PI: Dr. Surendra Nath Senapati. Professor, Department of Radiation Oncology	07.08.2023
22.	A prospective study on tumour volume deliniation based on MRI versus CT scan for image based brachytherapy in carcinoma cervix and its dosimetric implication: A single institute experience	Dr. Abhisek Kumar Sarangi, PG, Co-PI: Dr. Surendra Nath Senapati. Professor, Department of Radiation Oncology	07.08.2023
23.	Clinico-Pathological and Molecular characterization of Oral Squamous Cell Carcinoma occurring in the background of Oral Submucous Fibrosis	Dr. Rachna Rath, Asst. Professor, Department of Oral & Maxillofacial Pathology, SCB Dental College & Hospital, CO-PI- Dr. Sagarika Samantaray, Professor and Head of Dept of Onco- Pathology	07.08.2023
24.	Study on correlation between environmental, psychosocial & cultural factors with histo- pathologically proven breast cancer patients	Mrs. Anuradha Panda, Ph.D. Scholar, Himalayan University, Co- Guide: Dr. Surendra Nath Senapati, Professor, Department of Radiation Oncology	07.08.2023
25.	A prospective, randomized, multicenter, comparative, double-blind, parallel study to evaluate the efficacy, safety, pharmacokinetics and immunogenicity of biosimilar pertuzumab (ENZENE) with reference pertuzumab (Perjeta®, Genentech Inc.) in previously untreated patients with HER2 positive metastatic breast cancer	Dr. Lal Mohan Soy, Asst. Professor, Department of Medical Oncology	07.08.2023
26.	A Randomized, Double-Blind, Multicenter, Parallel Group, Clinical Trial to Compare Efficacy, Safety and Immunogenicity of Intas Pertuzumab with Perjeta® (In combination with Trastuzumab and Docetaxel) in Patients with HER2-Positive Metastatic Breast Cancer	Dr. Prasant Ku. Parida, Asst. Professor, Department of Medical Oncology	07.08.2023

INSTITUTIONAL REVIEW BOARD

Members:

- 1. Director
- 2. Dean & Principal
- 3. Medical Superintendent
- 4. Heads of all Departments
- 5. Epidemiologist/Biostatistician (Invited)
- 6. Dr. Ashok Kumar Padhy (Convener)

HOSPITAL BASED CANCER REGISTRY & PATTERNS OF CARE & SURVIVAL STUDIES IN CANCER CERVIX, CANCER BREAST & HEAD & NECK CANCERS UNDER THE NATIONAL CANCER REGISTRY PROGRAMME (HBCR-POCSS):

Dr. P. C. Pathy, Professor Head & Neck Oncology, Principal Investigator

Dr. A. Hota, Assoc. Professor Head & Neck Oncology,Co-Principal Investigator

Dr. A. K. Padhy, Asst. Professor, Gynaecologic Oncology, Co-Principal Investigator

Dr. B. B. Satapathy, Assoc. Professor, Surgical Oncology, Co-Principal Investigator

Dr. K. Besra, Assoc. Professor, Pathology, Co-Principal Investigator

Dr. D. P. Sahu, Asst. Professor, Radiation Oncology, Co-Principal Investigator

The broad and overall objectives of a Hospital Based Cancer Registry vis-à-vis the present HBCR- POCSS are outlined below:

- 1. Assess Patient Care
- 2. Participate in Clinical Research to Evaluate Therapy
- 3. Provide an idea of the patterns of cancer in the area
- 4. Help plan hospital facilities
- 5. Contribute to active follow-up of the cancer patient
- 6. Describe length and quality of survival in relation to anatomical site, clinical stage and aspects of types of treatment
- 7. Contribute to the Population Based Cancer Registries (PBCRs) in the given area
- 8. Undertake epidemiological research through short-term case control studies
- 9. Show time trends in proportion of early

to late stages at the time of diagnosis

10. Help assess quality of hospital care and cancer services in covered area

Staff:

- 1. One Research Scientist-Medical (Vacant)
- 2. Four Social Workers (Temporary)
- 3. Three Data Entry Operators (Temporary)
- 4. One Statistician (Vacant)

NATIONAL CANCER GRID

Out of 278 members, AHPGIC has been a member of NCG. The NCG was created to form a union of cancer centres in the country which could provide uniform and high standards of cancer care, follow uniform evidence based guidelines for management of patients, develop human resource adequately trained to fulfill the cancer healthcare needs of the entire nation and conduct collaborative clinical research of a high standard. AHPGIC works in close collaboration with NCG in various segments.

The union would to ensure provision of same quality of care to patients from any part of the country, without having to travel long distances and regardless of their ability to pay for treatment achieved by following the same evidence-based management guidelines, which are implementable in all cancer centres.

Aims and Objectives

- 1. Evolve and implement uniform standard of cancer care across India
- 2. Offer the state of art services for those afflicted by cancer.
- 3. Create Human Resources to tackle the rising need of cancer care.
- 4. Gauge the magnitude trend and type of national cancer problem through registry and run appropriate epidemiological intervention studies to prevent cancer.
- 5. Direct cancer research in clinic and laboratory to offer cost effective solution to cancer in India.

CENTRAL LIBRARY

The Central Library is functioning from 23.06.2018. At present the Central Library has its e- library segment functioning in collaboration with National Cancer Grid. It has 750 books, 98 International & National Journals, 7 National & 5

International Current Journals and 23 thesis collections. Under E-library there are 84 e-books and 114 e-journals can be accessed provided by Clinical Key and Ovid. Subject-wise alphabetical cataloguing system is being used.

Doctor-In-Charge

Dr. Rekha Das, Professor, Anesthesiology

RESEARCH CELL

Clinical Trial:

- A global, multicenter, three arms, openlabel randomized study to evaluate the efficacy and safety of Nanosomal Docetaxel Lipid Suspension compared to Taxotere® (Docetaxel Injection Concentrate) in triple- negative breast cancer patients with locally advanced or metastatic breast cancer after failure to prior chemotherapy.
- 2. A Randomized, Double-Blind, Multicenter, Parallel Group, Clinical Trial to Compare Efficacy, Safety and Immunogenicity of Intas Pertuzumab

with Perjeta® (In combination with Trastuzumab and Docetaxel) in Patients with HER2-Positive Metastatic Breast Cancer

Principal Investigator:

Dr. Prasanta Kumar Parida, Assoc. Professor. Dept. of Medical Oncology

3. A prospective, randomized, multicenter, comparative, double-blind, parallel study to evaluate the efficacy, safety, pharmacokinetics and immunogenicity of biosimilar pertuzumab (ENZENE) with reference pertuzumab (Perjeta®, Genentech Inc.) in previously untreated patients with HER2 positive metastatic breast cancer-

Principal Investigator:

Dr. Lal Mohan Soy, Asst. Professor, Department of Medical Oncology

LIST OF MAJOR EQUIPMENTS AS ON 31.03.2024

SI. No.	Name of Equipment	Dept.	Qty	Dt. of Purchase	Unit Price
		<u>PATHOLOGY</u>			
1	Semi Auto Analyzer	Pathology	1	08.12.2006	Rs. 163800.00
2	Cell Counter	Pathology	1	11.11.2013	Rs. 1416381.00
3	Automatic Tissue Processor	Pathology	4	24.12.2014	Rs. 6,15,000.00
				28.07.2020	Rs. 13,32,220.00
				22.08.2022	Rs. 11,20,000.00
4	Rotary Microtome	Pathology	1	31.07.2015	Supplied by OSMCL
5	Semi Automatic Rotary Microtome	Pathology	2	28.07.2020	Rs. 9,88,840.00
6	BOD Incubator	Pathology	1	13.02.2018	Rs. 100300.00
7	DLPC Projector	Pathology	1	27.04.2018	Rs. 119347.00
8	Binocular Microscope	Pathology	8	3.11.2018	Rs. 22302.00
9	Electrolyte Analyzer	Pathology	1	3.11.2018	Rs. 82600.00
10	Hot Air Oven	Pathology	5	21.08.2018	Rs. 71853.00
			•	24.01.2022	Rs. 22,855.93
11	Coagulation Analyzer	Pathology	2	20.07.2018	Rs. 1,99,420.00
12	Cleaver Scientific Horizontal	Pathology	1	01.06.2020	Rs. 64,890.00
	Electrophoresis System				,
13	Deep Freezer (-400)	Pathology	2	10.01.2020	Rs. 2,53,700.00
14	Deep Freezer (-800)	Pathology	1	16.03.2020	Rs. 4,67,415.00
15	Cyto Centrifuge	Pathology	1	13.01.2020	Rs. 7,96,500.00
16	Multi Headed Microscope with Photographic attachment	Pathology	1	20.01.2020	Rs. 7,15,080.00
17	Blue Star Lab Refrezirator	Pathology	2	16.07.2020	Rs. 1,05,138.00
18	Cryostat Microtome	Pathology Pathology	1	28.07.2020	Rs. 16,37,840.00
19	Fume Hood	Pathology	1	10.07.2020	Rs. 1,74,800.00
20	Automatic Heamatology Analyser	0,	2	23.05.2021	Rs. 16,16,949.00
20	(5 Parts)	Pathology	2	23.03.2021	KS. 10, 10,949.00
21	Biological Safety cabinet	Pathology	1	24.01.2022	Rs. 1,80,806.77
22	Digital Colorimeter	Pathology	1	24.01.2022	Rs. 96,065.10
23	Vertical Autoclave	Pathology	1	24.01.2022	Rs. 92,449.99
24	Gel Documentation System	Pathology	1	24.01.2022	Rs. 28,07,615.25
25	Micropipette	Pathology	10pkt	24.01.2022	Rs. 1,84,111.86
26	Laboratory Analytical Balance	Pathology	1	24.01.2022	Rs. 1,19,748.52
27	Vertical Gel Electrophoresis	Pathology	1	24.01.2022	Rs. 8,86,686.44
28	Research Micro-oven	Pathology	1	24.01.2022	Rs. 3,34,401.69
29	Digital PH Meter	Pathology	4	24.01.2022	Rs. 96,884.76
30	Vortex	Pathology	1	24.01.2022	Rs. 21,730.59
31	Fully Automated Slide Stainer	Pathology	2	22.08.2022	Rs. 40,90,000.00
32	Slide Storage Cabinet	Pathology	10	29.03.2023	Rs. 17,50,000.00
33	Block Storage Cabinet	Pathology	10	29.03.2023	Rs. 24,90,000.00
34	Water Purification System	Pathology	1	29.03.2023	Rs.1,38,000.00
35	Magnetic Stirrer	Pathology	1	29.03.2023	Rs. 56,900.00
36	Slide Warmer	Pathology	1	29.03.2023	Rs. 58,000.00
37	Specimen Storage Cabinet	Pathology	10	29.03.2023	Rs. 14,25,000.00
38	LBC Smear Preparation	Pathology	1	29.03.2023	Rs. 19,50,000.00
	Instrument				
39	CLIA Machine (Chemiluineescent Immunoassay Analyser)	Pathology	1	30.09.2022	Rs. 18,31,360.00
40	Fully automated Immuno Histo	Pathology	1	21.03.2024	Rs. 99,12,000.00
-	Chemistry Stainer	35	-		, _,

SI. No.	Name of Equipment	Dept.	Qty	Dt. of Purchase	Unit Price			
OPERATION THEATRE								
41	Suction Irrigation Pump	0.T	1	24.06.2014	Rs. 557099.61			
42	OT Light Stand Model	O.T	2	24.08.2013	Rs. 596952.38			
43	OT Light Celling LED & Double	O.T	2	24.08.2013	Rs. 790380.95			
10	Dome HD Camera	0.1	-	21100.2010				
	Donio HB Canora		1	02.11.2022	Free Supply			
44	OT Table	O.T	3	15.07.2013	Rs. 296152.38			
45	Micro Laryngeal Forceps	0.T	1	15.07.2013	Rs. 107377.00			
46	Surgical Diathermy MEMB	0.T	2	22.06.2013	Rs. 3,88,571.00			
47	Surgical Diathermy Cautry	0.T	6	07.08.2018	113. 0,00,07 1.00			
77	Surgical Diatricity Saury	0.1	0	25.02.2021	Rs. 2,85,600.00			
				12.03.2021	13. 2,00,000.00			
48	Ultra Scission Scalpel	O.T	1	20.08.2013	Rs. 1270197.00			
49	Electrical Saw with Accessories	0.T	1	03.03.2014	Rs. 1423137.00			
49 50	Laparoscopy Surgery &	0.1 O.T	1	24.05.2014	Rs. 5381654.06			
50	Hysteroscopy Set	0.1	I	24.05.2014	113. 3301034.00			
51	Vessel Sealing Unit	O.T	1	12.07.2013	Rs. 1131714.48			
52	Set of Micro Laryringel Forcep	0.1 O.T	1	15.07.2013	Rs. 107377.36			
53	Laparoscopic Surgery	0.1 O.T	1	03.06.2014	Rs. 5381654.06			
53 54	Small Instrument	0.1 O.T	1	15.07.2013	Rs. 579822.94			
55	Central Sterilizer	0.1 O.T	1	09.05.2013	Rs. 2180000.00			
55 56	Defibrillator	0.1 O.T	2	25.03.2014	Rs. 396480.00			
50 57		0.1 O.T	2		Rs. 716800.00			
57	Shadow less Lamp	0.1	Z	11.02.2019 24.10.2019	RS. / 10000.00			
50	Multinara Rasia Manitar (7 Dara)	ОТ	4	12.02.2019	Do 2 21 022 00			
58	Multipara Basic Monitor (7 Para)	O.T			Rs. 3,21,832.00			
59 60	Surgical Operating Microscope Ventilor	0.T 0.T	1Set	03.12.2019 07.01.2013	Rs. 75,52,000.00			
60	Ventilor	0.1	1	07.01.2013	Rs. 1,35,000.00			
		RADIATION ONCOLO	<u>GY</u>					
61	TH 780C Tele Cobalt	Radiation Oncology	1	01.03.1997	S 524860,			
					Rs. 12474772.00			
62	HDR Brachy therapy GM+	Radiation Oncology	1	20.04.2001	DM250600,			
					Rs. 5884088.00			
63	Bravos Brachy therapy HDR After	Radiation Oncology	1set	23.03.2022	\$ 3,50,000.00			
	loading							
64	Spiral CT Simulator	Radiation Oncology	1	19.05.2015	Rs. 58623099.00			
65	High Energy LINAC	Radiation Oncology	1	21.12.2015	Rs. 182294361.00			
66	Low Energy LINAC	Radiation Oncology	1	02.12.2015	Rs. 55724000.00			
67	Bhabhatron – II Co-60 Unit	Radiation Oncology	1	02.03.2010	Rs. 1022756.00			
68	Gamma laser System	Radiation Oncology	1	10.08.2008	Rs. 367000.00			
69	Brachytherapy Dosimetry System	Radiation Oncology	1	14.11.2017	Rs. 1136800.00			
70	C –arm	Radiation Oncology	2	10.05.2018	Rs. 16,21,887.20			
				18.06.2020				
71	High energy LINAC (VERSA HD)	Radiation Oncology	1	05.06.2023	Rs. 35,91,62,832.00			
72	Low energy LINAC (SYNERGY	Radiation Oncology	1	05.06.2023				
. –	with TPS)		•	20.00.2020				

SI. No.	Name of Equipment	Dept.	Qty	Dt. of Purchase	Unit Price
73 74 75	Digital Video Colposcope Dental Chair Video Oropharyngo Scope with Accessories	OPD OPD OPD OPD	1 1 1	04.01.2014 8.03.2019 13.01.2020 On	Rs. 255000.00 Rs. 3,44,960.00 Rs. 11,50,000.00
76 77	Routine Surgical Instruments Smart Scope-CX	OPD OPD	79 1	donation 28.12.2020 15.01.2022	Rs. 1,27,37,659.00 Rs. 7,73,450.00
78 79 80 81 82	Boyles Apparatus Pulse Oxymeter ECG Monitor Multi-Para Monitor Anaesthesia Machine with Vaporisor	Anesthesiology Anesthesiology Anesthesiology Anesthesiology Anesthesiology Anesthesiology	1 1 1 3	28.06.2006 07.10.2006 09.10.2006 14.01.2014 15.01.2014	Rs. 744900.00 Rs. 337000.00 Rs. 346000.00 Rs. 229000.00 Rs. 1235520.00
83	Vaporiser Anaesthesia Machine with CO2 Absorber + Accessories	Anesthesiology	3	22.03.2019 30.12.2020	Rs. 8,16,480.00 Rs. 8,16,480.00
84 85	Intubation Adult Broncoscope Mannequin with Simulation	Anesthesiology Anesthesiology	3 1 1	10.02.2023 25.01.2017 12.03.2020	Rs. 24,49,440.00 Rs. 1585110.00 Rs. 7,97,562.00
86 87 88 89 90	High End Digital Color Doppler Digital 1000 MA X-ray Machine 100 MA Portable X-ray Machine CR System with Dry Pix Mammography (Donation)	RADIO DIAGNOSIS Radio Diagnosis Radio Diagnosis Radio Diagnosis Radio Diagnosis Radio Diagnosis	1 1 2 1 1	12.11.2013 13.01.2017 19.03.2019 01.09.2018 31.07.2018	Rs. 1514240.00 Rs. 6108737.00 Rs. 264797.00 Rs. 1342043.00 Rs. 1,75,00,000.00
91 92	Monitors Syringe Infusion Pump	ICU ICU Central ICU LINAC	11 7	24.09.2014 30.05.2023	Rs. 818160.00 Free supply by OSMCL
93 94	Multi Para Monitor Ventilator	I.C.U O.T I.C.U	1 1 11 20	15.01.2014 07.01.2013 03.09.2014	Rs. 240450.00 Rs. 1,35,000.00 Rs. 14,63,319.52
95 96 97 98 99 100 101	Blood Gas Analyzer Fully Motorized ICU Bed Crash Cart Patient Warming Device Fiber Optic Bronchoscope Non-Invasive Bipap ECG Machine – 12 Channel	C.I.C.U I.C.U I.C.U I.C.U I.C.U I.C.U I.C.U I.C.U	20 2 11 21 11 2 1 5	30.04.2022 11.04.2014 18.04.2014 18.04.2014 02.09.2014 05.08.2014 02.08.2014 14.03.2014 10.08.2021	Rs. 3,17,00,000.00 Rs. 345450.00 Rs. 174562.00 Rs. 28906.50 Rs. 177450.00 Rs. 892500.00 Rs. 147000.00 Rs. 126000.00 Rs. 53,132.00
102 103	Central Station ETO Sterilizer I Cartridge	I.C.U I.C.U	1 1	10.07.2015 22.04.2016	Rs. 519800.00 Rs. 1040000.00

SI. No.	Name of Equipment	Dept.	Qty	Dt. of Purchase	Unit Price
104	Transport Ventilator	I.C.U	1	19.11.2016	Rs. 573000.00
105	Gas Pipeline System	I.C.U	1	03.03.2017	Rs. 3211110.00
400		Annex Building	1	01.01.2022	Rs. 54,79,024.20
106	Pneumatic Compressor Device	I.C.U	5	30.06.2017	Rs. 158000.00
107 108	Defibrillator Air Purifier System	I.C.U I.C.U	3 3	02.06.2017 23.06.2017	Rs. 235000.00 Rs. 141500.00
100	Air runner System	1.0.0	5	23.00.2017	13. 141300.00
		GENERAL WARD			
109	Suction Machine (Electrical)	General Ward	30	14.10.2019	Rs. 15,970.00
			10	22.04.2022	Rs. 24,640.00
110	Multipara Basic Monitor (5 Para)	General Ward	50	21.12.2020	Rs. 134509.00
		NEUTROPENIA WARD			
111	Multipara Basic Monitor (5 Para)	Neutropenia Ward	13	14.07.2020	Supplied by
			10	110112020	OSMCL
112	Electrically Operated ICU Bed	Neutropenia Ward	12	22.04.2020	Rs. 1,92,3440.00
113	Video Costro soono 8	ENDOSCOPY ROOM	1 cot	18.01.2020	Do 20 15 790 00
113	Video Gastro scope & Colonoscopy with Accessories	Endoscopy Room	1set	0n	Rs. 20,15,780.00
	Colonoscopy with Accessories			donation	
114	Fibro-optic Bronchoscope	Endoscopy Room	1set	27.10.2020	Rs. 32,28,223.00
115	Flexible Fibro-optic Video	Endoscopy Room	1set	15.01.2022	Rs. 27,02,370.00
	Bronchoscope				
		DAY CARE UNIT			
116	Multipara Basic Monitor (5 Para)	Day Care Unit	12	15.10.2018	
110	Malapara Daolo Monitor (o r ara)	Buy ouro onit	12	29.06.2019	Rs. 134400.00
				19.11.2019	
117	Monitors	Day Care Unit	10	21.01.2012	Rs.105600.00
118	PSA Oxygen Plant	Gas Plant	1set	09.08.2021	Rs. 94,40,000.00

HUMAN RESOURCE

Director

Dr. Deepak Rautray Dean & Principal Prof. Padmalaya Devi Medical Superintendent Prof. Rekha Das Administrative Officer Ms. Prativa Prusty (OAS) Accounts Officer Sri Abhoy Charan Swain (OFS) Store Medical Officer Dr. Satyabrata Sahu

ADMINISTRATIVE STAFF

Establishment Officer Sri Sarangadhar Nanda Senior Stenographer Sri Sanjaya Kumar Sahani Section Officer Ms. Pratima Patra **Store Keeper** Sri Akshaya Ku. Behera Accountant Sri Gobinda Chandra Sahoo **Statistical Investigator** Ms. Satabhisha Kavi Satapathy **Statistical Assistant** Ms. Sudhansubala Behera Tech. Store Keeper (Pharmacist) Sri Subrat Chandra Tripathy **Bio Medical Technician** Ms. Rukmini Behera **Senior Assistant** Sri Ajaya Mohapatra Sri Pabitra Mohan Das Sri Saroj Kumar Patjoshi Sri Ranjita Naik **Junior Assistant** Sri Himansu Sekhar Mohanty Sri Manoj Kumar Bagh Sri Bibekananda Nayak

Sri Tapas Kumar Nayak Ms. Anita Das Sri Soumya Ranjan Behera Sri Bishnu Prasad Parida Sri Naveen Ku. Ghadei Asst. Store Keeper Sri Narayana Prusty Ms. Lopamudra Swain **Medical Record Keeper** Ms. Pragyan Paramita Padhi **Computer Assistant** Sri Ajay Shekhar Tripathy **Junior Librarian** Sri Gupta Prasad Panda **Registration Assistant** Sri Subashis Sahoo A.C. Operator-cum – Technician Sri Prasanta Kumar Swain Mali Sri Purna Chandra Das Sri Prasant Kumar Mallik Peon Sri Shyamghan Barik

NURSING STAFF

Deputy Nursing Superintendent Ms. Basantilata Nayak **Assistant Nursing Superintendents** Ms. Sarojini Naik Ms. Niharika Satapathy Ms. Kanchan Pradhan Ms. Lalita Bhuyan Ms. Basanti Panda Ms. Reenabala Parida Ms. Binapani Panda (B) Ms. Suprava Behera Ms. Babita Mohanty Ms. Anjali Parida **Nursing Officers** Ms. Mani Jena Ms. Kalpanamanjari Pattnaik

Ms. Jhinarani Mishra Ms. Ratnamanjari Pramanik Ms. Laxmi Moharana Ms. Sahara Khatun Ms. Maheswata Mohanty Ms. Biswajini Mallick Ms. Sasmita Bhoi Ms. Sukantimani Behera Ms. Annnapurna Rout Ms. Sabitarani Behera Ms. Gitaniali Sahoo Ms. Nirmala Nayak Ms. Ahalya Sundari Datti Ms. Lipika Mallick Ms. Mamatamayee Pati Ms. Tulasi Naik Ms. Arati Pradhan Ms. Annapurna Mallick Ms. Bithika Swain Ms. Anupama Behera Ms. Saswati Sahoo Ms. Sasmita Rana Ms. Malati Murmu Ms. Sabujima Barik Ms. Manasi Das Ms. Kashnaprava Das Ms. Swarnaprava Swain Ms. Suchitra Nayak Ms. Shantilata Behera Ms. Mamata Moharana Ms. Jyoshnarani Behera Ms. Renubala Maharana Ms. Pravasini Das Ms. Sujata Swain Ms. Swadhina Swain Ms. Sumitra Moharana Ms. Suchismita Padhi Ms. Philomina Anthony Ms. Namita Sahoo Ms. Lopamudra Swain Ms. Manini Gochhayat Ms. Urmila Panda

Ms. Prainva Paramita Patra Ms. Minati Rout Sri Barada Roy Ms. Bijayalaxmi Sahoo Ms. Kuni Prava Roul Ms. Prabina Khuntia Ms. Parbati Baskey Ms. Sabitri Singh Ms. Padmalaya Shankhuala Ms. Sasmita Thatoi Ms. Kalyani Malik Ms. Sagarika Sethy Ms. Sujata Naik(A) Ms. Lucy Behera Ms. Sujata Naik (B) Ms. Subhasmita Mallick Ms. Ritamani Khandei Ms. Rasmita Singh Ms. Shantilata Singh Ms. Jyotsna Murmu Ms. Monalisha Hembram Ms. Basanti Naik Ms. Monika Soren Ms. Mamatamayee Senapati Ms. Sarojini Murmu Ms. Ratnamanjari Behera Sri Baneswar Munda Ms. Namita Swain Ms. Chhabirani Behera Ms. Damayanati Baral Ms. Utkalika Samantaray Ms. Swarnamayee Pati Ms. Anjana Padhi Ms. Archana Mishra Ms. Swarnamayee Singh Ms. Subhashree Sahoo Ms. Samita Raj Ms. Subhashree Subhasmita Nayak Ms. Itishree Swain Ms. Sujata Sahoo Ms. Manini Jena Ms. Banita Behera

Ms. Kabita Behera Ms. Padmaja Rout Ms. Harapriya Das Ms. Seema Barik Ms. Laxmipriya Malla Ms. Lipika Panda Ms. Itismayee Behera Ms. Binati Ekka Ms. Suchismita Sahoo Ms. Pratima Rout Ms. Mamata Behera Ms. Utkalika Rout Ms. Priyanka Nayak Ms. Tapaswini Rout Ms. Pushpanjali Xaxa Ms. Mamata Pradhan Ms. Lizarani Sunani Ms. Srabani Mallick Ms. Jasmita Patra Ms. Madhusmita Dash Ms. Sudhashree Mishra Ms. Shanti Bagh Ms. Monalisa Parida Sri Rajkumar Surjulia Ms. Gouri Singh Ms. Jasmin Kisku Sri Manoj Ku. Sahoo Ms. Taslima Nasrin Begum Ms. Fulkumari Baa Ms. Laxmipriya Behera Ms. Manaswini Behera Ms. Kanaka Manjari Singh Ms. Amita Punam Barla Ms. Kalinga Bharati Nayak Ms. Prajynajita Jena Ms. Roshni Kullu Ms. Madhusmita Panda Ms. Swapnarani Mohanty Ms. Subhasmita Behera Ms. Saswatika Jena Ms. Kaveri Sahoo Sri Kartik Chandra Behera

Ms. Pragnya Pravasini Das Ms. Arpita Pal Ms. Chandrakanti Mohanty Ms. Anita Sahoo Ms. Kalpana Behera Ms. Mamata Kumari Singh Ms. Subhashree Navak Ms. Archana Padhi Ms. Subhashree Lenka Ms. Subhasini Puhan Ms. Sunita Mohanty Ms. Sujata Dutta Ms. Nibedita Sha Ms. Swadhina Priyadarshinee Sahoo Ms. Minakshi Parhi Ms. Simran Sahoo Ms. Rashmi Prava Sahoo Ms. Tapaswini Baral Ms. Suchismita Parida Ms. Lilipta Kar Ms. Geetanjali Ojha Ms. Subhasmita Oiha Ms. Sunita Sutar Sri Subhalaxmi Gochhayat Sri Jitendra Kumar Das Sri Manas Ranian Sahoo Ms. Manashree Sahoo Ms. Nirupama Behera Ms. Sujata Nayak Ms. Lipiswati Behera Ms. Kadambini Senapati Ms. Abhipsa Khatua Ms. Tapaswini Roul Ms. Sasmita Nayak Ms. Bandita Behera Ms. Mariana Kisan Ms. Madhuri Kiro Ms. Dibva Barla Ms. Sonali Mishra Ms. Debahuti Rout Ms. Anupama Das Ms. Rajlaxmi Karan

TECHNICAL STAFF

Senior Radiographers Ms. Sasmita Swain Sri Pranabandhu Samal

Physiotherapist Ms. Archana Rout

Dietician

Ms. Nimisha Das Gr.Technicians Ms.Minati Mahali Ms. Sujata Mishra Sri Sunakar Sahoo

Pharmacists Sri Prasanta Kumar Mishra Sri Samarendra Singh Sri Biranchi Narayan Pradhan Sri Mukesh Kumar Behera Ms. Bhagyashri Nayak Ms. Soumya Priyadarshini Behera Sri Abhishek Mishra Sri Sriram Krushna Parida Ms. Purnima Majhi Ms. Sangita Sahoo Sri Rabindranath Marandi Sri Sittam Rout Sri Paresh Pradhan Ms. Sibani Maharana Ms.Barsarani Sahoo Ms. Taranilata Navak Sri Priya Ranjan Behera

Radiographers Sri Rakesh Kumar Sahoo Sri Jyoti Ranjan Mohapatra Sri Jatindra Kumar Lenka Sri Bailochan Send Sri Soumya Ranjan Behera Ms. Ganeswari Kishan Ms. Koilu Murmu

Dark Room Assistant Sri Amarendra Swain

Radiotherapy Technicians

Sri Trilochan Swain Sri Raghunandan Sanjiv Behera Ms. Ranjita Sahoo Sri Manoj Kumar Sahoo Sri Rajiv Kumar Jena Sri Martin Udaya Hansda Sri Tushar Ranjan Podh Ms. Trushna Singh

Mould Room Technicians Ms. Lipika Dash Sri Dusmanta Nag

Dosimetrists Sri Chandan Ashis Gupta Ms. Madhumita Debnath

X-Ray Technicians Ms. Sumitra Nayak Ms. Chandana Sahu

Gas Technician Sri Suryakanta Panda

ECG Technicians Ms. Smrutirekha Barik Ms. Truptimayee Mohapatra

Lab Technicians (Blood Transfusion & Medicine) Sayed Dildar Sri Gobinda Chandra Mohanta

Sterilization Supervisor Sri Prabhakar Bihari Sri Jagatjit Tripathy

Lab. Technicians

Sri Promod Ku. Tarai Ms. Rashmita Acharya Ms. Arati Sahoo Sri Rabana Soren Sri Somesh Kumar Ms. Gitismita Prusty Ms. Susama Kishan Sri Chittaranjan Dash Ms. Itishree Priyadarsini Ms. Aishwarya Biswal Ms. Sonali Panigrahi Sri Binaya Kumar Pradhan **OT Technician** Ms. Usha Rani Hota

SUPPORTING STAFF **Stretcher Bearers** Sri Laxmidhar Ghadei Sri Aren Kumar Patra Cook Sri Arjuni Nayak Sri Subash Chandra Jena **Electrical Helper** Sri Gyanenjaya Mohapatra **Utensil Cleaner** Sri Muralidhar Chand **Kitchen Attendant** Sri Hrusikesh Sahoo Lab Attendant Sri Aruna Kumar Sahoo Sri Sangram Dala Behera X-Ray Attendant Sri Brajakishore Panda Attendants Md. Anwar Sri Chandra Sekhar Dhada Sri Kartik Chandra Behera Sri Saroj Kumar Routray Sri Manu Rout Sri Hemanta Kumar Behera Sri Upendra Bisoi

Sri Dambarudhar Swain Sri Brajabandhu Dalei Ms. Suli Dei Sri Sarat Chandra Ojha Sri Rajendra Kumar Mallick Sri Bijay Kumar Das Sri Satyaban Balabantaray Sri Padma Charan Swain Ms. Kuntala Naik Sri Laxmidhar Barik Ms. Sulochana Naik Ms. Sunanda Mohanty Dresser Sri Nabakishore Swain **Sweepers** Ms. Manju Naik Sri Santosh Naik Ms. Sebati Dei Ms. Kanduri Dei Sri Ajaya Kandi Sri Baladev Naik Sri Kasinath Naik Sri Maheswar Naik Sri Golekha Chandra Swain Sri Laxmidhar Sahoo Sri Upendra Naik Sri Sobha Naik Sri Kalu Naik Ms. Sasmita Behera Ms. Sohagi Mahali Darwan S.K. Islam

NHM Staff Hospital Manager Sri Bharat Bhushan Dr. Gopalkrushna Pattanayak

Counselor Ms. Manaswinee Sahoo

[32]

MAJOR ACTIVITIES



Laying of Foundation Stone for Expansion of AHPGIC by Hon'bl Chief Minister, Sri Naveen Patnaik



Celebration of World Cancer Day 2024



14th World Cancer Cervix eradication Day was celebrated on 11.03.2024



International Childhood Cancer Day 2024 at AHPGIC





Prof. R. Das awarded 'Fellow of Society of Onco-Anaesthesia & Perioperative Medicine – FOAPM' at AIIMS New Delhi



Prof. Dr. R. Das felicitated at the Times Women Achievers of Odisha – 2024 on the occasion of International Women's Day



Prof. S. Mohanty as Panelist in ICC 23, Mumbai



Prof. S. Mohanty, Prof. B. L. Nayak, Dr. P. K. Parida were felicitated in Cancer Awareness Programme at Baliyatra



Prof. S. Mohanty as RP in NHM "State Level Training on ES" for medical officers at NABM, Prasar Bharati , BBSR on 07.02.24



Prof. P. C. Pathy & Prof. K. Goutam were faculty in Annual Workshop on Oral Cancer & Microvascular Reconstruction at SCBDCH



Dr. Goutam Nath in INASL-2023, Bhubaneswar



Prof. B.L.Nayak in ESGO 2023, Istanbul, Turkey



Prof. Dr. B. L. Nayak in Meeting with Health secretary AP





Dr. J. J. Mohapatra awarded with IMA National President Appreciation Award (2022-2023) Dr. M. R. Mahapatra Operative faculty for EZ SELSICON at AIIMS, BBSR on 15.09.2023



Dept. of Gynaecologic Oncology Organised AGOICON 2023



14th World Cancer Cervix Eradication Day celebration on 11.03.2024 by Dept. of Gynaecologic Oncology



International Childhood Cancer Day 2024 Celebration on behalf of Dept. of Medical Oncology along with cooperation of Bishnupriya Charitable & Narayan Charitable Trust



Paediatric Cancer survivors get together & creation of Paediatric cancer survivors club on behalf of Dept of Medical Oncology On 26.11.2023



Talk in Nandighosh T.V on Cervical Cancer by Prof. D. R. Samanta Prostate cancer talk on news 18 by Dr. P. K. Parida



Prof. P. K. Hota in General Body meeting on the 6.2.2024 at NIHFW, New Delhi as member of ICAHP under MoHFW



Mr. R. Meher and Mr. P. K. Maharana attended MONACO (V 6.1.2) application (TPS) training in Elekta Training Centre



Prof. S. Samantaray in Cervical Cancer awareness & prevention workshop at Dept of O &G, SCB MCH



Prof. S. Samantaray, Dr. S. Panda, Dr. M. Nayak & Dr. S. R. Nahak in APCON 2023



Prof. S. N. Senapati as President Elect AROI, Inaugurated ICRO PRODVANCE 2023 South Zone



Prof. S. N. Senapati as President Elect In Annual Conference Of Association Of Radiation Oncologist of India in ICC Mumbai



Dept. of Radiation Oncology at ICC 2023 held at Mumbai



Prof. S. N. Senapati felicitated for his 'Lifetime Dedication to Radiation Oncology' at AIG Cancer Summit 2k24



Prof. N. Panda, Dr Sanjukta Padhi, Mr. R. Meher attended Clinical training in Precision Radiotherapy at Athens



Dr. S. Padhi Madam Conferred Honorary Professorship by IMA National Body, New Delhi



Prof. N. Panda in a health awareness camp by KRIAA Foundation on 23.12.2023



Dr. L. Pattanayak delivered talks on cancer awareness in Doordarshan, Sailabala Women's College & Immartidevi High School



Dr. D. P. Sahoo in Workshop on Cancer Registry Case Abstraction & Data Management held At NISER



Faculties & Doctors of AHPGIC in OSOCON, Bhubaneswar



M.Ch. Surgical Oncology Final Examination in Dept. of Surgical Oncology in October 2023



Prof. B. L. Nayak & Dr. Samantra in cancer awareness and screening camp at Bhadrak on 24.02.24



Dr. S. Mohapatra in teaching programme for peripheral doctors in SCBMCH on breast imaging for early detection of breast cancer



Dr. S. Mohapatra in "Post Graduate Instructional Course" in SCBMCH on 20.08.2023 on Breast Imaging & Interventions



PIG TAIL Catheterization in Dept. of Radiodiagnosis by Dr. A. Tripathy

PHOTO GALLERY



Sri Niranjan Pujari Minister, Health & FW, GoO Chairman, AHPGIC



Prof. P. Devi Dean & Principal



Ms. Prativa Prusty Administrative Officer



Prof. S. Mohanty Anesthesiology



Dr. Shyam S. Sahu Anaesthesiology



Dr. R.K. Das Anesthesiology



Dr. Kanhu Ch. Patro Anaesthesiology



Dr. Prajanananda Das Anaesthesiology



Dr. Ch. S. Samal Anaesthesiology

[42]



Dr. Janki Janka Anaesthesiology



Anaesthesiology



Anaesthesiology



Dr. Dipti Swain Dr. Satyajit Ku Sahoo Dr. Manisha Gouda Anaesthesiology





Anaesthesiology



Dr. Deepak Rautray Director



Sri Abhoy Ch. Swain Accounts Officer



Shalini Pandit, IAS

Commissioner-cum-Secretary, H&FW, GoO,

Vice Chairman, AHPGIC



Dr. Satyabrata Sahu Store Medical Officer





Dr. Deebyendu Sahu Anaesthesiology



Dr. Parsuram Majhi Anaesthesiology



Dr. Susen Ku. Patro Anaesthesiology



Prof. B.L. Nayak Gyn. Oncology



Prof. J. Parija Gyn. Oncology



Dr. J. Mohapatra Gyn. Oncology



Dr. M. Mohapatra Gyn. Oncology



Dr. A.K. Padhy Gyn. Oncology



Dr. L.K. Nilavu Gyn. Oncology



Dr. R. Mohanty Gyn. Oncology



Dr. G. S. Dash Gyn. Oncology



Dr. S.S. Pattnaik Gyn. Oncology



Dr. T. Mohapatra Gyn. Oncology



Dr. A. Mallick Gyn. Oncology



Dr. R. Patnaik Gyn. Oncology



Dr. Nihar R. Rout Gyn. Oncology



Dr. Anwesa Pal Gyn. Oncology



Dr. A. Talukdar Gyn. Oncology



Prof. P.C. Pathy H & N Oncology



Dr. Asutosh Hota H & N Oncology



Dr. S.R. Samal H & N Oncology



Dr. Asutosh Dash H & N Oncology



Dr. S.N. Mishra Med. Oncology



Dr. S. Panditray H & N Oncology



Dr. Biswajit Kar Med. Oncology



H & N Oncology



Dr. Abanikanta Nanda Med. Oncology



Prof. D.R. Samanta Med. Oncology



Dr. P.K. Parida Med. Oncology



Dr. L.M. Soy Med. Oncology

[43]









Dr. P. Nayak Med. Oncology



Prof. P.K. Hota Med. Physics



Sri R. Meher Med. Physics



Sri H.S. Bhuyan Med. Physics



Sri P.K. Moharana Med. Physics



Ms. I. Priyadarshini Med. Physics



Prof. S. Samantaray Pathology



Dr. S. Panda Pathology



Dr. K. Besra Pathology



Dr. Mamita Nayak Pathology



Dr. K.C. Pani Pathology



Dr. S.R. Nahak Pathology



Dr. B. Pradhan Biochemistry



Dr. S. Choudhury Microbiology



Dr. B.B. Panda Transfus. Med.



Dr. P. Priyadarshini Pathology



Dr. S. Acharya Pathology



Dr. S. Sasmal Pathology



Dr. S.K. Mohapatra Radiodiagnosis



Dr. A. Tripathy Radiodiagnosis



Dr. T. K. Subudhi Nuclear Medicine



Dr. D. Tripathy



Radiation Onco.

[44]



Prof. N. Panda Radiation Onco.



Dr. S.N. Parida Radiation Onco.



Prof. S.N. Senapati Radiation Onco.



Dr. Sulagna Mohanty Radiation Onco.



Dr. S. Padhi Radiation Onco.

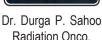


Dr. L. Pattanayak Radiation Onco.



Dr. T.K. Sahoo Radiation Onco.







Dr. S.N. Mohanty Radiation Onco.



Dr. Tapas Ku Dash Radiation Onco.



Dr. Abhipsha Dash Radiation Onco.



Dr. Suchitra Samal Radiation Onco.



Prof. S. Mohanty Surg. Oncology



Dr. Rahul P. Patil Radiation Onco.



Dr. A. N. Madhab Radiation Onco.



Dr. S. Samantra Surg. Oncology



Dr. Sarthak Rout

Radiation Onco.

Dr. B.B. Satpathy Surg. Oncology



Dr. R. C. Majhi Surg. Oncology



Dr. J. R. Swain



Dr. J.J. Mishra

Surg. Oncology



Dr. M. Khadia



Dr. Goutam Nath Gastroenterology



Dr. S. K. Patra Surg. Oncology



Dr. N.N. Misra Surg. Oncology



Dr. A. K. Mishra Surg. Oncology



Dr. T.K. Sahoo Surg. Oncology



Dr. H. Sudhan Surg. Oncology



Dr. P. Pattanayak Surg. Oncology



Dr. B. K. Nanda Surg. Oncology

[45]



Dr. Namrata Panda Dentistrya

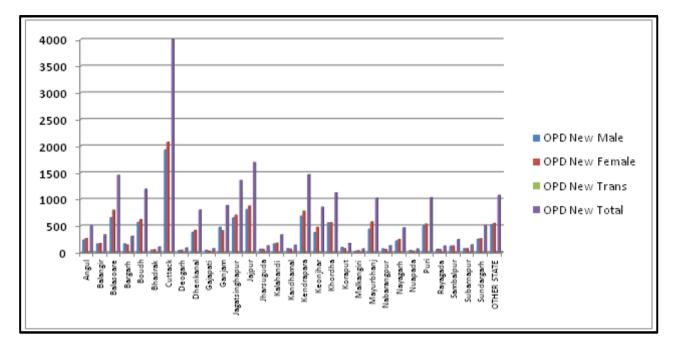




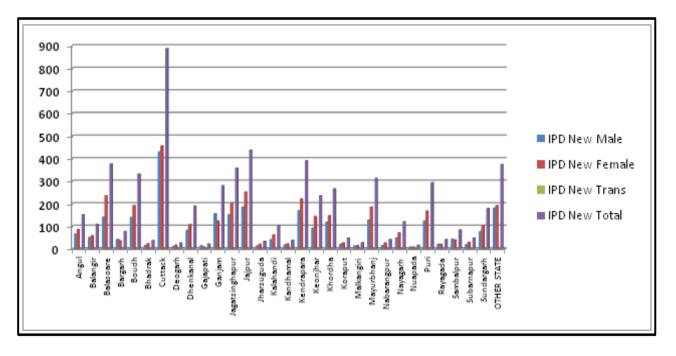
Surg. Oncology





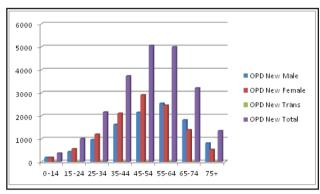


DISTRICT WISE OPD NEW PATIENTS 2023-24

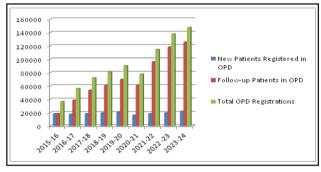


DISTRICT WISE IPD NEW PATIENTS 2023-24

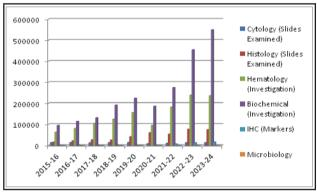




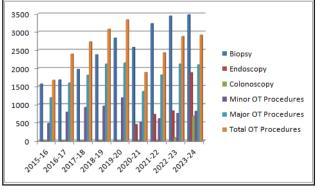
AGE DISTRIBUTION OF OPD NEW PATIENTS 2023-24



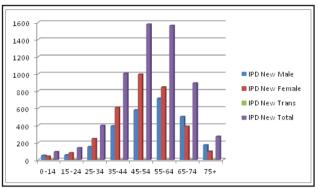
OPD SERVICES



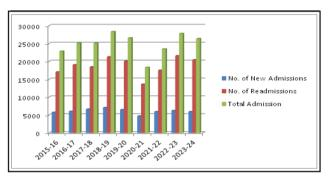
PATHOLOGICAL SERVICES



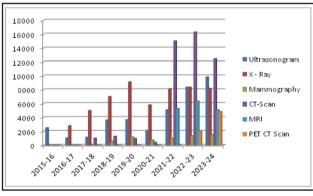




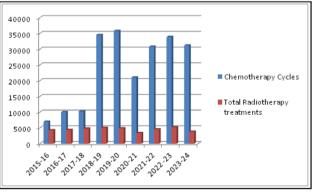




IPD SERVICES







CT & RT TREATMENT



Audited Annual Accounts

FY 2023-24

OF

ACHARYA HARIHAR REGIONAL CENTRE FOR CANCER RESEARCH & TREATMENT SOCIETY

SCB MEDICAL ROAD, MANAGALABAG CUTTACK-753001.

AUDITOR

P. A. & Associates Chartered Accountants Dolmundai Garden, Pithapur, Cuttack 753001

Acharya Harihar Regional Centre For Cancer Research & Treatment Society Manglabag, Medical Road Cuttack-753007 Odisha

	cc	NSOLIDATED BAL	ANCE SHEET AS ON		31-03-2024
LIABILITIES	AMOUNT	AMOUNT	ASSETS	AMOUNT	AMOUNT
GENERAL FUND Balance as per last A/c Add : Excess of Income over Expenditure	2057269232.02 65009244.20	2122278476.22	PROPERTY, PLANT & EQUIPMENT As per Schedule -A INVESTMENTS	1455708322.49	1455708322.49
			Fixed Deposits	66995682.00	66995682.00
CURRENT LIABILITIES Expense Payable & Deductions Sundry Creditors & Retention Money Earnest Money Deposit	4442235.90 9937010.25 540588.00	14919834.15	CURRENT ASSET <u>S</u> Deposits Advances Other Receivables	2864260.00 5426965.00 1042154.00	9333379.00
			CASH & BANK BALANCE Cash in hand Cash with Banks	63635.00 605097291.88	605160926.88
			INTER-FUND LOANS	0.00	0.00
	2137198310.37	2137198310.37		2137198310.37	2137198310.37
Significant Accounting Policies and notes form into As per our report of even date attached 2 FRN 313085E Place : CUTTACK Date : 30.09.2024 UDIN : 2 40 5 59 55 56 KAMT	for P.A.& ASSOCIATES Chartered Accountants FRN : 313085E DACO (CA Dinesh Agrawal) PARTNER M.NO.055955	5	FOR ACHARYA HARIHAR REGIO RESEARCH & TREAT (Dr. Deepak Rautray) DEFOCOT A.H. Post Gradute Institut of Cancer, Cuttack		bhoy Chard Swain) ccounts Officer PGIC, Cuttark

Acharya Harihar Regional Centre For Cancer Research & Treatment Society Manglabag, Medical Road Cuttack-753007 Odisha

CONSOLIDATED INCOME AND EXPENDITURE ACCOUNT FOR THE YEAR ENDED

31-03-2024

EXPENDITURE	AMOUNT	AMOUNT	INCOME	AMOUNT	AMOUNT
Oxygen Gas	970996.00		Grant In Aid received from Govt. of Odisha		
Medicine under Niramaya Scheme	27355373.00		Govt. Grant Received For Non-Salary	61918900.00	
Arrear Salary	51965854.00		Govt. Grant Received From State Govt Odisha	192291552.00	
LTC	98599.00		Govt. Grant Received For OSMCL	29511050.00	
Salary	339624089.00		Govt. Grant Received For Salary	358052100.00	
Administrative Charges	1371836.00		Govt. Grant Received from NHM	1818000.00	
Advertisement Expenses	1328357.00		Govt. Grant Received from SFIHW	98840.00	
Audit Fees	389400.00		Govt. Grant Received Under Nidan Scheme	135546861.00 24214000.00	
Bank Charges Bio-Medical Waste Management	4171.90 6652208.00		Govt. Grant Received Under Nirmala Scheme	2550000.00	806001303.00
Comprehensive Maintenance	53310775.00		Grant Received From NCDIR, Bengaluru	2330000.00	
Computer Expenses	2821691.00		Collection from Deblant		
Consumables	86994838.00		Collection from Patient Cabin Charges Collection	2703500.00	
Diets Expenses	12173550.00		Fees Collection	271240.00	2974740.00
Dressing Allowance	9000.00				
Electrical Equipment Maintenance	1980.00		Collection from Student		
Electricity Charges	28147039.00		Admission Income	1888570.00	
EPF (Employer Contribution)	28576087.00		Training Fees	31701.00	1920271.00
EPF Penalty & Interest	12140.00				
Functional and Cultural Expense	62000.00		Other Income		
Hot Weather Liveries (Group-D)	104000.00		Recoveries	2353703.00	
Internet Charges	528463.00		Auction Sales for Scrap	160466.00	
Legal Fees (Advocate) Misc. Expenses	906673.00		Misc Income	813687.00	3328486.00
NPS (Employer Contribution)	122047.00		IPO Receipt for RTI	630.00	3328480.00
News paper Expenses	6397715.90 583.00		Interest from Saving & CD Interest		
NPS Service Charges	6791.00		Interest from Saving & FD Interest Interest on FD	3749143.00	
Office Stationary	1211346.00		Interest on SB A/C	9142492.00	12891635.00
Outsourcing of Data Entry Operator	252561.00				
Performance Incentive	182130.00				
Printing & Stationary	217943.00				
Professional Fees	525478.00				
Refilling of Fire Extinguisher	99543.00				
Repair & Maintenance Expenses	383290.00				
Stipend to MCH & PG Student	10060399.00				
Travelling Allowance	398771.00 525988.00				
Telephone Expenses Uniform Allowance	537000.00				
Vehicle Hire Charges	1143204.00				
Water Tax	185128.00				
Destitute Patients Died Expenses	28900.00				
Fuel Charges	281691.00				
GST Interest	350.00				
Labour Charges	24320.00				
Postage Stamp Expenses	12058.00				
Training & Programme Exp	47893.00				
Vehicle Maintenance Exp	738.00 46158410.00				
CT Scan Charges MRI Charges	10279100.00				
Security Services	1612419.00				
Man Power Supply	1428334.00				
Accounting Charges	100000.00				
Air Compressor Service	141318.00				
Calibration Charge	5920.00				
Retirement Cum-Gratuity Benefit	11522609.00				
ECG Paper	5043.00				
Fiber Optical Laryngoscope	95446.00				
LSC & PC Expense	1367184.00				
Nonstandard Forms	724779.00				
Outsourcing Vehicle Expenses	2661171.00 24475.00				
SCM Expenses Software Development Expense	15200.00				
Software Development Expense Student Welfare Funds	800000.00				
Sugerit Weirare Funds Supply Identity Cards	26721.00				
Source for HDR	805763.00				
Stipend to Md Aneasthosialogy	1844015.00				
Laundry Expenses	6365286.00				
Patholab Blood Test	5287400.00				
Purchase of Battery	6661.00				
Caution & Internship Money	54500.00				

FRN S13005E		P.A.& ASSOCIATE: intered Accountant FRN : 313085E	FOR ACHARYA HARIHAR REGIONAL RESEARCH & TREATMEN		~ 6 (
Significant Accounting Policies and notes form in A As per our report of even date attached	-				_
	82,71,16,435.00	82,71,16,435.00	_	827116435.00	827116435.00
Excess of Income over Expenditure	65009244.20	65009244.20			
Annual License Charges	21122.00	762107190.80			
SCC Expenses Director	20000.00				
Transportation Charges	2565.00				
Yoga Day Expenses	5000.00				
World Cancer Day	79998.00				
MRI Dg Rent	30000.00				
Registration Fees	370800.00				
Secretary National Medical Commision	705.00 1180000.00				
Holding Tax Charges Interest on Tds	1301398.00				
Estabilishment Expenses	756352.00				
Annual Function Day Exp	20000.00				
Amc Charges	61958.00				
Service Tax	248500.00				
Annual Inspection Fees	200.00				
Vehicle Insurance Charges	10301.00				
Honorium	611550.00				

Date : 30.09.2024 UDIN : 240 559556KAMJF9923

M.NO.055955

A.H. Post radute Institute of Cancer, Cuttack

Accounts Officer

AHPGIC, Cuttack

[51]

Acharya Harihar Regional Centre For Cancer Research & Treatment Society Manglabag, Medical Road

Cuttack-753007

Odisha

CONSOLIDATED RECEIPTS & PAYMENTS ACCOUNT FOR THE YEAR ENDING	
--	--

31-03-2024

	CONSOLIDATED		IS ACCOUNT FOR THE YEAR ENDING	
RECEIPTS	AMOUNT	AMOUNT	PAYMENTS	AMOUNT AMOUNT
Opening Balance			Expenses:	
Cash in hand	54,849.00		Oxygen Gas	9,70,996.00
Cash at Banks	56,19,78,655.78	56,20,33,504.78	Medicine under Niramaya Scheme	2,73,55,373.00
			Arrear Salary	5,19,65,854.00
Grant in Aid received from Govt. of Odisha			LTC	98,599.00
Govt. Grant Received For Non-Salary	6,19,1B,900.00		Salary	33,96,24,089.00
Govt. Grant Received From State Govt Odisha	19,22,91,552.00			13,71,836.00
Govt. Grant Received For OSMCL	2,95,11,050.00		Administrative Charges	13,28,357.00
Govt. Grant Received For Salary			Advertisement Expenses	3,89,400.00
Govt. Grant Received from NHM	35,80,52,100.00		Audit Fees	4,171.90
	18,18,000.00		Bank Charges	-
Govt. Grant Received from SFIHW	98,840.00		Bio-Medical Waste Management	66,52,208.00
Govt. Grant Received Under Nidan Scheme	15,97,60,861.00		Comprehensive Maintenance	5,33,10,775.00
Grant Received From NCDIR, Bengaluru	25,50,000.00	80,60,01,303.00	Computer Expenses	28,21,691.00
			Consumables	8,69,94,838.00
ollection from Patient			Diets Expenses	1,21,73,550.00
Cabin Charges Collection	27,03,500.00		Dressing Allowance	9,000.00
Ambulance Fees Collection	2,71,240.00	29,74,740.00	Electrical Equipment Maintenance	1,980.00
			Service Tax	2,48,500.00
diection from Student			Electricity Charges	2,81,47,039.00
Admission Income	18,88,570.00		EPF (Employer Contribution)	2,85,76,087.00
Training Fees		10 20 271 00		12,140.00
	31,701.00	19,20,271.00	EPF Penalty & Interest	1,04,000.00
ther income			Hot Weather Liveries (Group-D)	20,000.00
	12 52 702 55		SCC Expenses Director	
Recoveries	23,53,703.00		Internet Charges	5,28,463.00
Auction Sales for Scrap	1,60,466.00		Legal Fees (Advocate)	9,06,673.00
Misc Income	8,13,687.00		Misc. Expenses	2,36,405.00
IPO Receipt for RTI	630.00	33,28,486.00	Municipality Holding Tax	13,01,398.00
			NPS (Employer Contribution)	63,97,715.90
terest from Saving & FD Interest			NPS Service Charges	6,791.00
Interest on FD	37,37,700.00		Office Stationary	12,11,346.00
Interest on SB A/C	91,42,492.00	1,28,80,192.00	Outsourcing of Data Entry Operator	2,52,561.00
			News paper Expenses	583.00
ter-Unit Account			Performance Incentive	1,82,130.00
Mahaprayan A/c	9,200.00		Printing & Stationary	2,17,943.00
Nidan Account	2,19,51,880.00		Professional Fees	5,25,478.00
Hi-tech Account	6,850.00		Refilling of Fire Extinguisher	99,543.00
State Govt Accounts	3,600.00		Repair & Maintenance Expenses	2,76,229.00
HBCR A/c	642.00		Stipend to MCH & PG Student	1,00,60,399.00
Revenue A/c	18,30,989.00	2,38,03,161.00	Travelling Allowance	3,98,771.00
			Telephone Expenses	5,25,988.00
urrent Liabilities			Uniform Allowance	5,37,000.00
			Vehicle Hire Charges	11,43,204.00
GPF Payable	6,300.00		Water Tax	1,85,128.00
GST-TDS Payable	814.00		Destitute Patients Died Expenses	28,900.00
LIC Payable	81,614.00		Fuel Charges	2,81,691.00
NPS Payable	0.90		Labour Charges	24,320.00
Professional Tax Payable	2,000.00		Postage Stamp Expenses	12,058.00
EPF Payable- Employee	4,91,490.00		Training & Programme Exp	47,893.00
NPS Payable- Employee	2,18,046.00		CT Scan Charges	4,61,58,410.00
IT-TDS	46,113.50		MRI Charges	1,02,79,100.00
EMD	1279368.00	21,25,746.40	MRI Dg Rent	30,000.00
			Transportation Charges	2,565.00
JRRENT ASSETS			Security Services	16,12,419.00
Festival Advance	78,000.00		Man Power Supply	14,28,334.00
Festival Advance TDS Recovery from Vendor	4,847.00		Laundry Expenses	63,65,286.00
		86,113.00	Caution & Internship Money	
Advance for Expenses	3,266.00	50,115.00		54,500.00
			Honorium Accounting Charges	6,11,550.00
			Accounting Charges	1,00,000.00
			Air Compressor Service	1,41,318.00
			Calibration Charge	5,920.00
			Retirement Cum-Gratuity Benefit	1,15,22,609.00
			ECG Paper	5,043.00
			Fiber Optical Laryngoscope	95,446.00
			LSC & PC Expense	13,67,184.00
			Nonstandard Forms	7,24,779.00
			Outsourcing Vehicle Expenses	26,61,171.00
			SCM Expenses	
			Software Development Expense	24,475.00
				15,200.00
			Student Welfare Funds	8,00,000.00
			Supply Identity Cards	26,721.00
			Source for HDR	8,05,763.00
			Stipend to Md Aneasthosialogy	18,44,015.00
			Annual License Charges	31,423.00
			Annual Function Day Exp	
			Annual Function Day Exp Amc Charges	20,000.00 61,958.00

Estabilishment Expenses	7,56,352.00	
Interest on Tds	705.00	
Registration Fees	3,70,800.00	
Secretary National Medical Commision Functional and Cultural Expense	11,80,000.00 62,000.00	
Purchase of Battery	6,661.00	
Patholab Blood Test	52,87,400.00	
World Cancer Day	79,998.00	
Yoga Day Expenses	5,000.00	
GST Interest	350.00	
Annual Inspection Fees	200.00	76,21,13,749.8
Purchase of Property, Plant & Equipment		
Furniture & Fixture	99,96,140.00	
instrument & Equipment	85,37,102.00	
CCTV Camera	3,48,181.00	
Electrical Equipment	3,56,500.00	
Printer	1,310.00	
Water Purifier Filter	14,600.00	
Washing Machine	28,308.00	
Website	54,871.00	
Books & Periodical	4,420.00	1,93,41,432.0
Other Current Llabilities		
Admin Charges	1,15,618.00	
Trade Payable	777.00	
TDS Excess Deposit of Basanti Panda	17,040.00	
GST TDS Paid	2,55,218.00	
GSLI Paid	800.00	
LIC Paid	11,562.00	
Quarter Rent	614.00	
GST Paid	4,948.50	
TDS Pald	3,28,744.00	
Salary	1.00	
EMD	33,19,604.00	42 27 277 6
Accrued Interest on FD	2,82,451.00	43,37,377.5
Inter-Unit Account	18.18.000.00	
E-Sanjeebani Account Mahaprayan A/c	9,200.00	
State A/c (For NPS)	32,906.00	
Nirami Account	3,600.00	
Hi-tech Account	6,850.00	
Nidan Account	2,19,32,605.00	2,38,03,161.00
Current Assets		
Advance to R & B Department (Lift Installation)	1,17,550.00	
Avas Information Systems	40,763.00	
Somanth Publication and Subscription Pvt Ltd	1,64,634.00	
Total Libery Solution India Pvt Ltd	73,923.00	3,96,870.00
Closing Balance		
Closing Balance Cash in hand Cash at Banks	63,635.00 60,50,97,291.88	60,51,60,926.88

1,41,51,53,517.18 1,41,51,53,517.18

1,41,51,53,517.18 1,41,51,53,517.18

FOR ACHARYA HARIHAR REGIONAL CENTRE FOR CANCER RESEARCH & TREATMENT SOCIETY 0 (Dr. Deepak Rautray) DIRECTOR A.H. Post radute Institute of Cancer, Cuttack

(Lag

(Abhoy Charon Swain) ACCOUNTS OFFICER

Accounts Officar AHPGIC, Cuttack

Place : CUTTACK Date : 30.09.2024 UDIN :